

36th Annual State Construction Conference

March 2nd, 2017

2016 SCO Report
Key Performance Indicators
Construction Contracts
Construction Management
Forecast

InterSCOPE

State Construction Office Project Environment

This is how it all started.

But now it's a new system
Serving Everyone

Interscope+

Robust database

```
What reports can be created ......
...... if the entire database was downloaded .....
...... Into an Excel Workbook?
```

Let's start with Contracts awarded in 2016

Construction Contracts

All Agencies, Community Colleges & Universities
All types of construction contracts
Formal, Informal, Non-SCO Oversight, University Download

Awarde

Form

Inforr

EVER YTHING BUT THE KITCHEN SINK

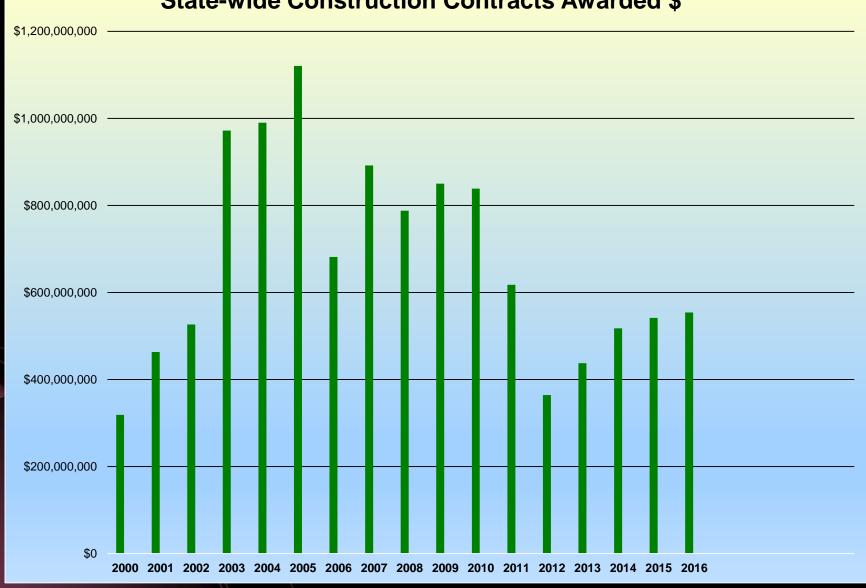
54,644,472

51,965,225

Construction Contract History

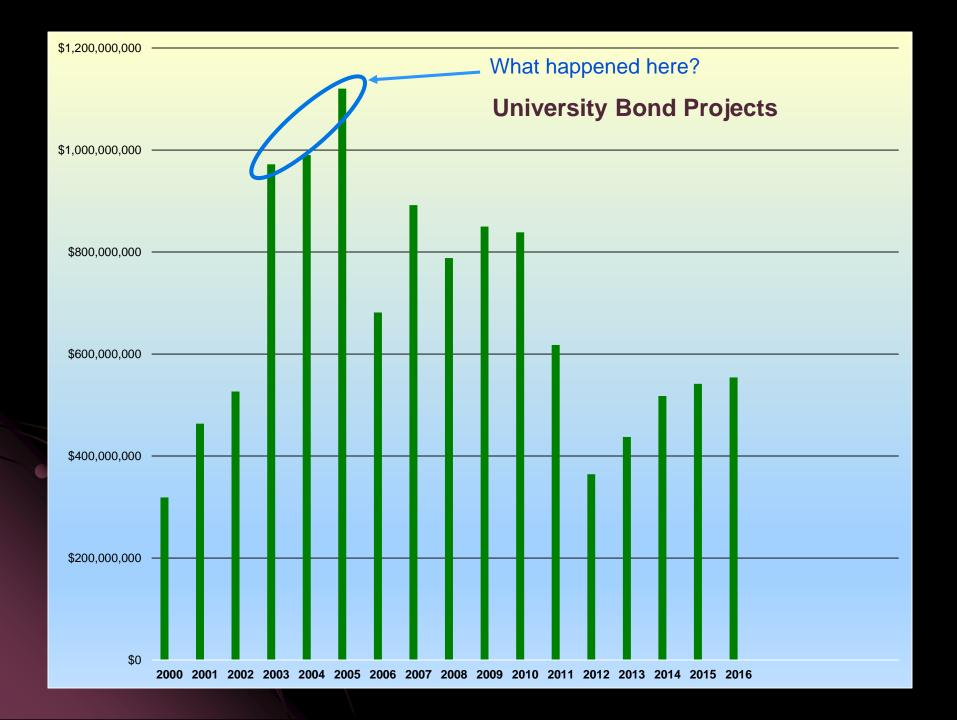
- \$ Volume of all Construction contracts
 - All types of construction
 - Vertical
 - Utilities, Parking Lots & Decks, Stadiums
 - Sports Fields, campus roadways (non DOT)
 - Annually since 2000

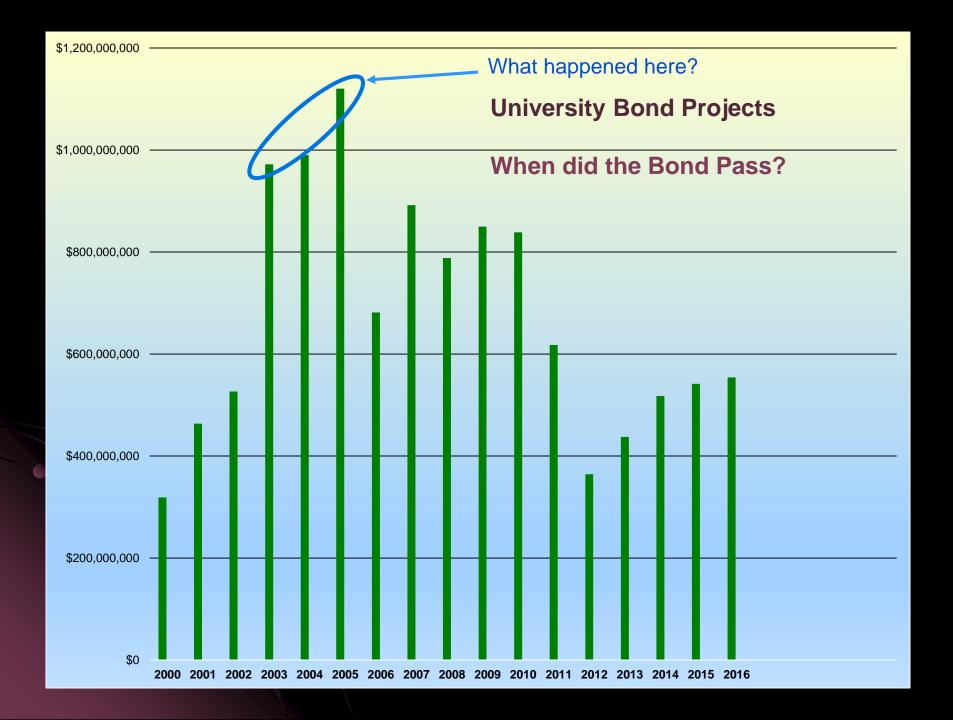


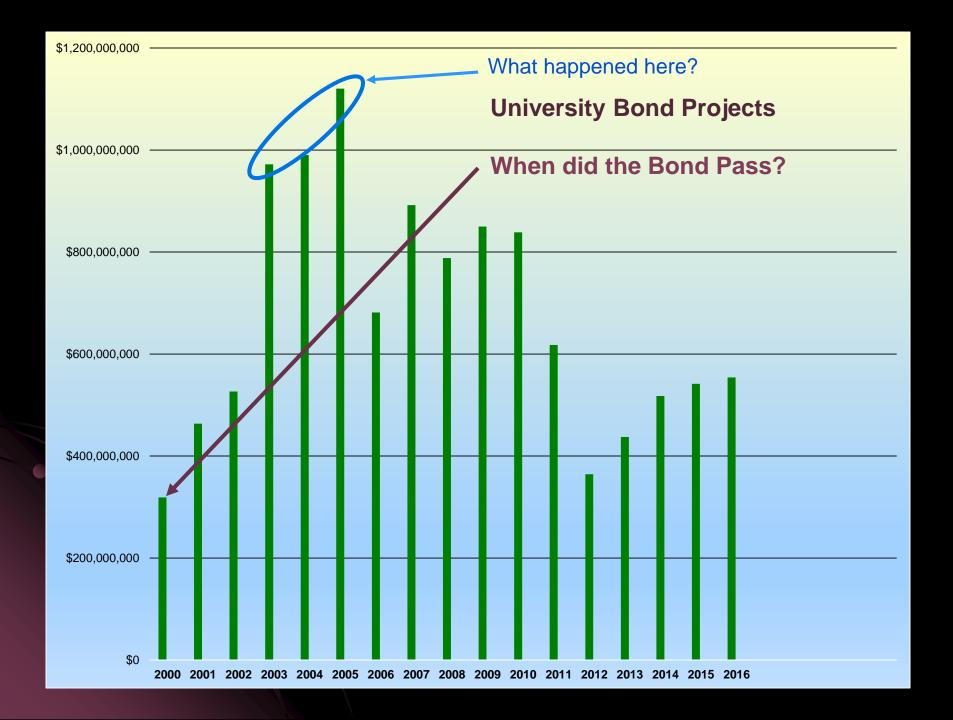




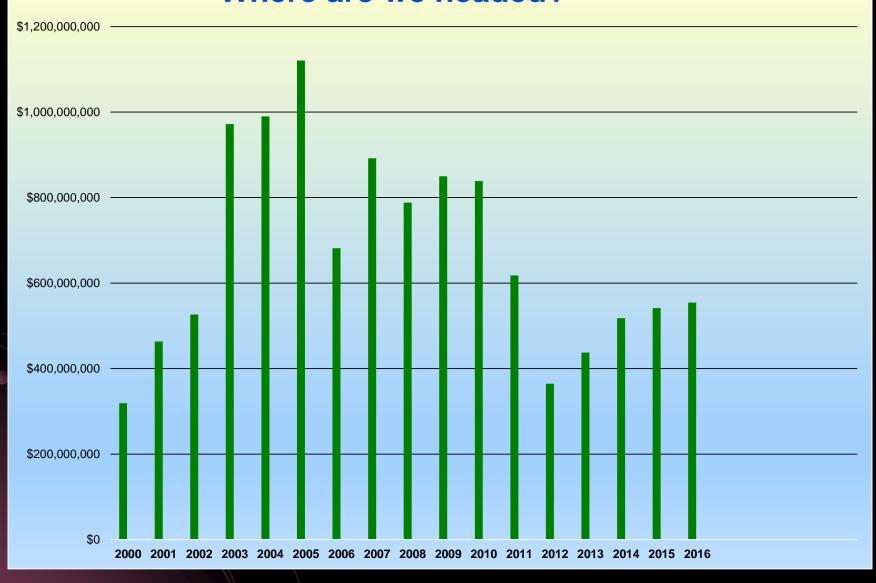




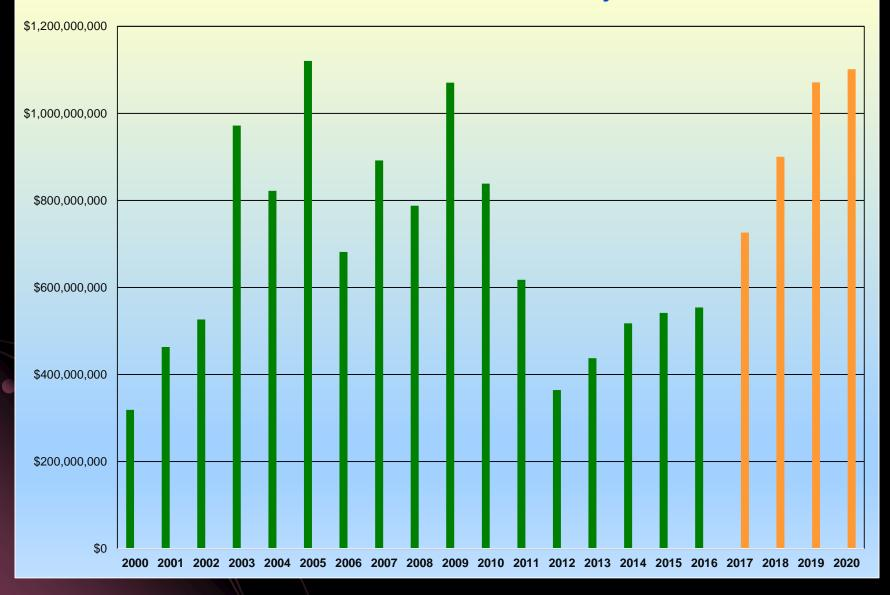




Where are we headed?



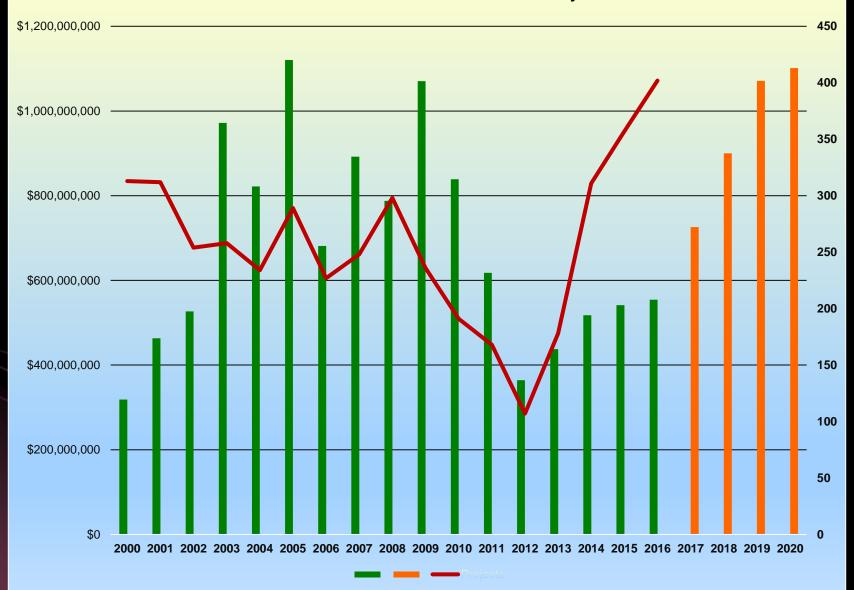
State-wide Construction Contracts Projection



What about the Volume?

- Not \$ amounts
 but the sheer volume of projects
- Ryan Scruggs
 - "have you heard the story about the boxer...
 - and his optimistic manager?

Total Contract \$ vs number of Projects



Construction Contracts

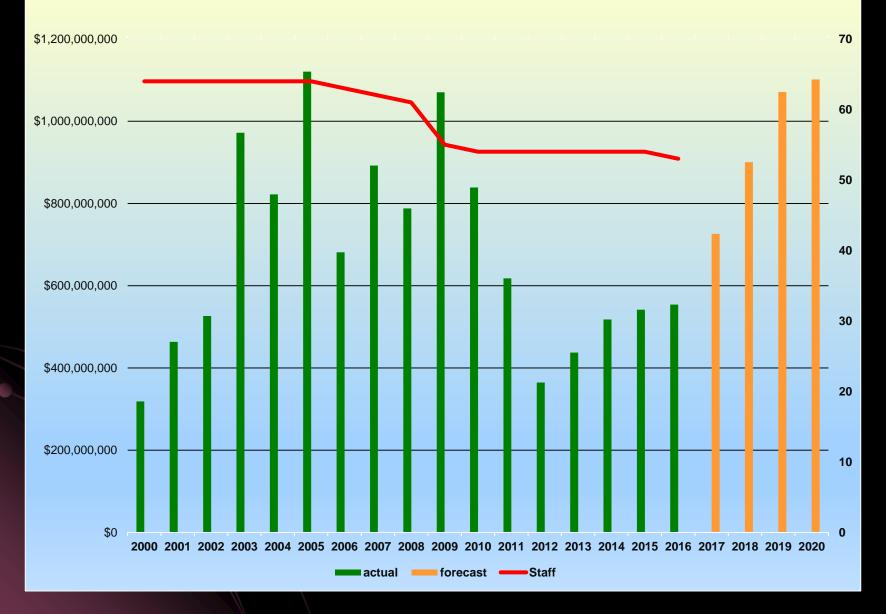
All Agencies, Community Colleges & Universities
All types of construction contracts
Formal, Informal, Non-SCO Oversight, University Download

- Awarded in calendar year 2016:
 - Formal: 124 contracts totaling \$454,644,472
 - Informal: 446 contracts totaling \$51,965,225

Historical Staffing

- Last Bond Project in 2000
- Latif Kaid
- Track only Appropriated Funds Positions.
- 2009 DOI transferred to SCO
 - 4 Engineer/Architect positions for Code-Only Review
 - 4 State Electrical Inspector Positions
 - All Receipt Supported positions by Fire Fund

Work Load vs Appropriated Fund Staffing



Actual Staffing

Due to retirements, vacancies, long term medical conditions..... and key staff being *stolen*.

Bob Talley

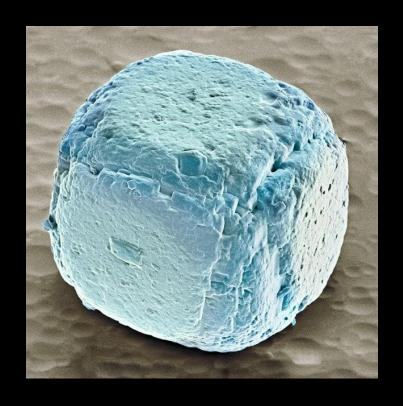
```
"have you heard the Jerry Clower story.....
..... about Marcell Ledbetter .....
..... up in the top of a 100' sweetgum tree....
.... with a Lynx .... aka a Bobcat.
```

Work Load vs ACTUAL Appropriated Fund Staffing Includes all current vacancies



What about Cost per sqft?

First, what is this?



A grain of salt

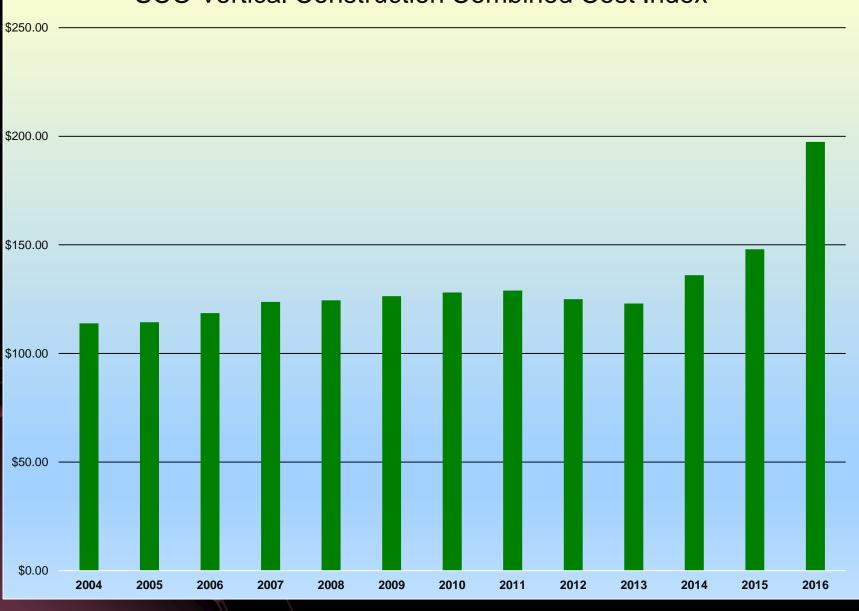
SCO Index of \$/sqft **

- Data set:
 - SCO Construction Contracts since 2004
 - Vertical Construction only
 - Design must have construction > 5000 sqft
 - Includes all types of construction

Classrooms, Labs, Dorms, Renovations, upfits just MEP or some combination thereof.

Remember: take this with a grain of salt

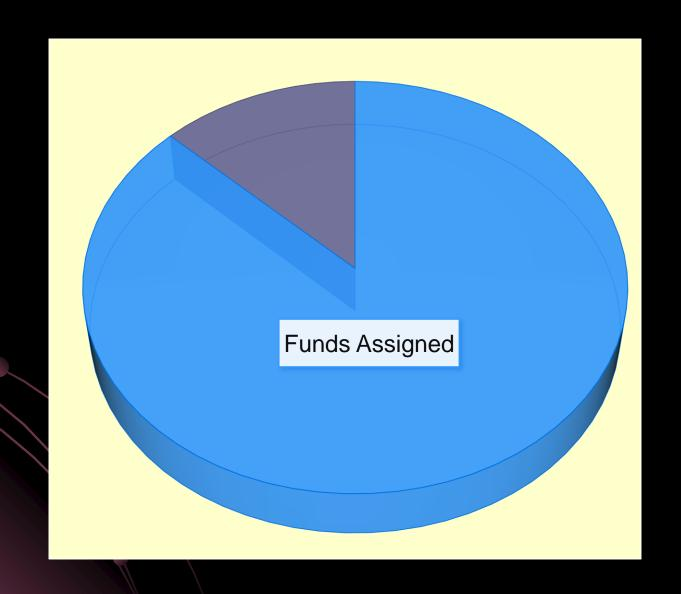
SCO Vertical Construction Combined Cost Index **



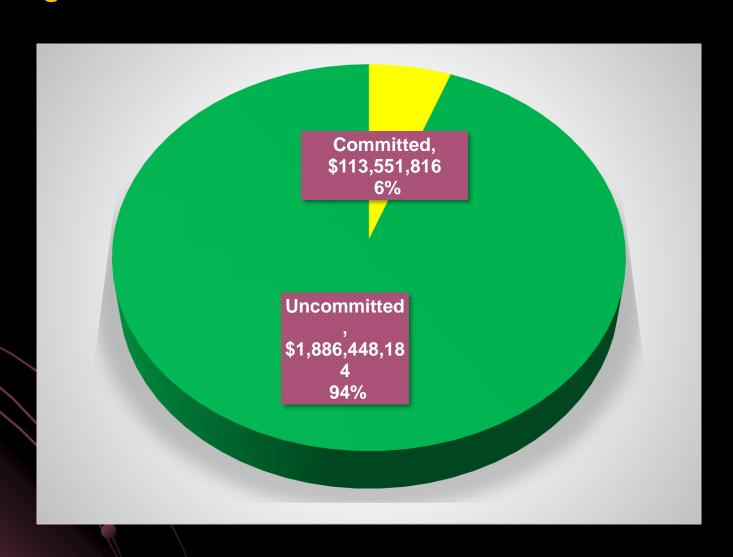
Connect NC Bond Status

Projects Established in Interscope: 242

Funds assigned to Programs in Interscope+



Funds Committed in Interscope+ Design Contracts, Construction Contracts



So where do we go from here....
... with this Robust Interscope+ database?

Just imagine if SCO had a full-time Professional estimator working with this data?

Listen carefully to Paul Boney's presentation on the Recommendations of the Blue Ribbon Commission

