

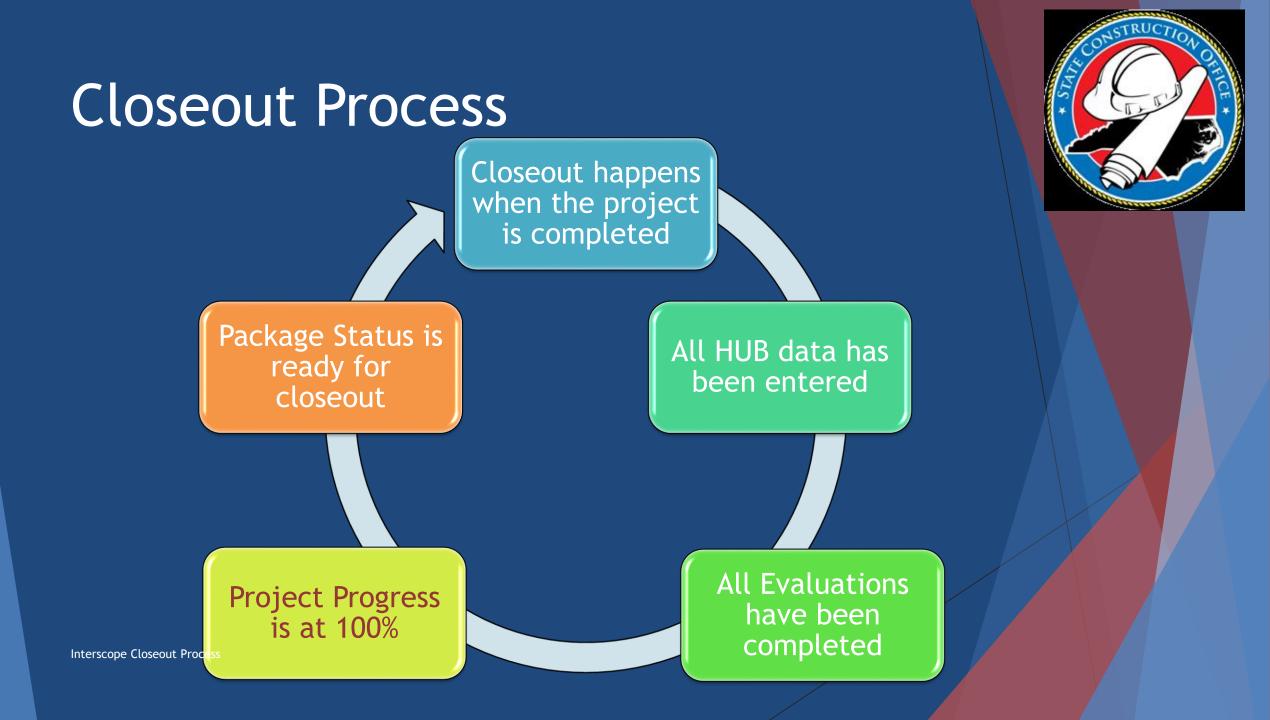
Closeout Process

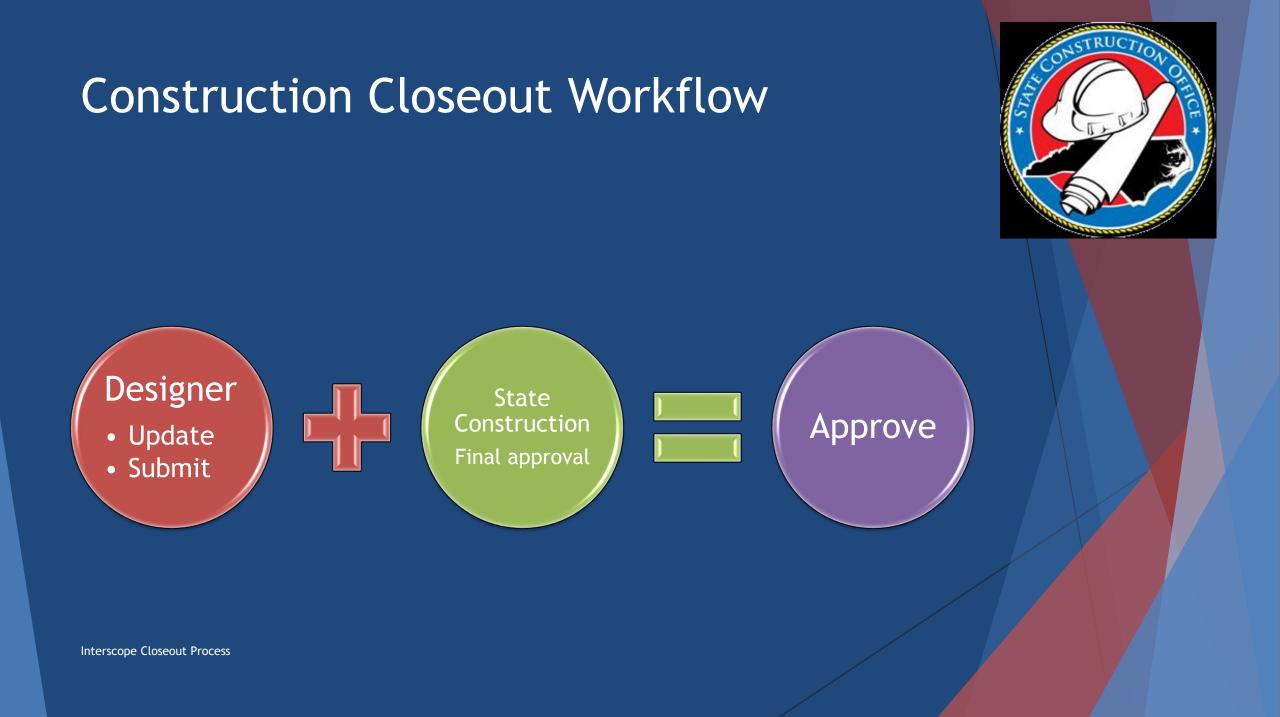
Interscope+ System

LeaAnne Hahnel Business System Analyst State Construction Office

Closeout Process for Formal and Informal Agency Projects

Standard Project Type





Final Acceptance Date

Program #: 14293 - Administration General - Test-Training 6/22/2017

_Project #: 17128 - Administration General - Training - Guenther

___Design #: 17-17128-01 - Duda|Paine Architects, P.A.

____Package: 17-17128-01A - Training - Guenther

Detail / Plan Reviews / Construction Contracts / Monthly Progress / Weekly Inspection / Electrical Certificates and Inspections / Construction Closeout / Evaluations / Milestones

	Milestones For: Package#: 17-17128-01A - Training - Gue Package Status: Under Construction		Primavera Project: N/A Last P6 Synchronization:						
PHASE	MILESTONE NAME	PLANN	ED	ACTUAL					
DESIGN REVIEW	Advanced Planning submittal to SCO	1 1							
	Advanced Planning approval by SCO	/ /							
	Schematic Design Submitted to SCO (FIRST submittal)	_ / _/							
	Schematic Design Approved by SCO (Final Approval)	1 1							
	Design Development Submitted to SCO (FIRST submittal)	1 1							
	Design Development Approved by SCO (Final Approval)	/ /							
	Construction Documents Submitted to SCO (FIRST submittal)	/ /							
	Construction Documents Approved by SCO (Final Approval)								
	Final Documents Approved by SCO (Final Approval)	1 1							
BIDDING AND CONTRACTS	Approved for Bid	1 1		06/19/2017					
	Advertise for Bid	1 1							
	Projected Bid Date								
	Award Letter	1 1		06/21/2017 🔳					
	Contracts Approved by Owner	/ /							
	Contracts Approved by Atty Genl	1 1		/ /					
CONSTRUCTION	Pre-Construction Conference	1 1		/ /					
	Construction Start (Notice to Proceed)	/ /		06/22/2017 🔳					
	Estimated Completion (Contract Completion)	1 1		/ /					
	Beneficial Occupancy	1 1							
	Final Inspection	1 1							
	Final Acceptance	1 1		07/19/2017					
CLOSEOUT	Final Report Submitted to SCO / Received by SCO	1 1							
	Final Report Approved by SCO	1 1							
	Final Approval - Last step of Closeout process	1 1		// 🔳					
	Archive Date								

Note: Highlighted row indicates a milestone required for P6 Integration.

Export All Milestones

Package Level Status

Program #: 587 - Coasta	al Carolina Community Co	llege - Dynamor	neter Test Cell Facility						
_Project #: 16764 - Coastal Carolina Community College - Com College Informal Test Project									
	I - In-House Coordination	Coastal Carolina	a CC						
Package: 17-16764-0	1B - Com College Inforr	nal test Project	Package						
				Electrical Certificates and Inspections C	onstruction Closeout Evaluations	Milestones			
A			, , , , , , , , , , , , , , , , , , , ,					🔯 Action	
×								Action	. 🔞 Close
Package B					Bidding/Construction Contracts				
-	A - Advisory/Courtesy				Approved for Bid: 2017-03-13	Formal Contracts? N 🔻			
Plan Review:					Approved for Award: 2017-03-13	* Award Type: Emergenc	у 🔻		
	Com College Informal tes	st Project Packa	ge						
	Site Work	•			Construction Administration		Fees / Funds		
* Status:	Punchlist 🔹]							
Status Reason:	Deview Only				* Project Monitor: Unassigned	•	Liquidated Damages (/day):	0	
Square Footage:	Review Only Under Design				Monthly Conference:		CD Cost Estimate:	0	
Plan Location:	Approved for Bid				Percent Complete: 0% (2)			U	
	Bid				reitent complete. 0%		Plan Deposit:		
* Country	Approved for Award Under Construction						Total Change Orders:	\$0	
County:	Beneficial Occupancy			-	Final Punchlist: None	•	Total Construction Contract:	\$99,998	
	Final Inspection								
* Description:	Punchlist								
	Accepted Closeout				Archive Information				
Designer Den	Complete								
Designer Rep:	On-Hold				Archive Date: / /				
	Cancelled Transferred to Owner				Archive Box#:				
	Combined								
	Electrical Insp/Cert				Micro Film#:				
	Unknown								
Uploads Comments	Project Managers								
Delete? Date	_ Type		File Name	D	escription		Uploaded By		
2 f									
) found									Upload Files
3/13/2017 10:10:28 AM			InterscopePlus 2	2.2.B.5_20170310 Copyright © 2017 - State of N	Iorth Carolina : Department of Administration	n : State Construction Office		Re	port a Problem



Package Status

Beneficial Occupancy

Punch list

Accepted

Closeout



Pre-work to Closeout



Progress Report 100% complete

HUB Data Finalized

Evaluations Complete

Closeout-Progress Report

Program #: 14293 - Administration General - Test-Training 6/22/2017	\sim
_Project #: 17127 - Administration General - Test-Training 6/22/2017	10
Design #: 17-17127-01 - In-House Design by Department of Administration	101
Package: 17-17127-01A - Test-Training 6/22/2017	
Progress Report	
New Progress Report	

Dates	Percentages	Not There	Problem Codes
Monthly Conference: Conference Date: 06/08/2017 III Date Received: 06/09/2017 III	* Scheduled (to date): 100 % Previous Completed: % * Completed This Month: 100 % Total Completed (to date): %		Future Work Schedules Submittals Material Deliveries Change Orders Coordination Job Conditions Other





Action 🛛 🖉 Close

HUB Data Finalization

Check HUB data FINAL as of and change status to Finalization

Program #: 14293 - Administration General - Test-Training 6/22/2017 Project #: 17127 - Administration General - Test-Training 6/22/2017 __Design #: 17-17127-01 - In-House Design by Department of Administration ____Package: 17-17127-01A - Test-Training 6/22/2017 Construction Contract #: 17-17127-01A-1 - Bolton Construction and Service, LLC Construction Contract Detail / Bid Items / HUB Good-Faith Efforts / HUB Participation / Change Orders / Evaluations / Milestones Action 🕅 Close -HUB Participation Summary (Certified Only) Construction Contract HUB Participation Awarded Current Check HUB data FINAL as Bolton Construction and Service, LLC General Contractor: Construction Contract Amount: \$276,000.00 \$276,000.00 of and change status to GC HUB Type: F (Certified) Total HUB Participation: \$276,000.00 \$276,000.00 Finalization HUB Data is FINAL as of: 06/12/2017 HUB %: 100.00 % 100.00 % Show HUB Details/Status as of Finalization -Affidavit C Source of Information: HUB Type HUB Certified? CSI Division Work Current Contract ontractor Awarded Payments To Date Final Payment? \$ 1,500.00 \$ 1,500.00 amesAnthony В stripping \$0.00 Ν onald's Welding, Inc. F V steel fab \$ 8,700.00 \$ 8,700.00 \$0.00 Ν 2 found

Program #: 14293 - Administration General - Test-Training 6/22/2017										5
_Project #: 17127 - Administration General - Test-Training 6/22/2017										
Package: 17-17127-01A - Test-Training 6/22/2017										
Construction Contract #: 17-17127-01A-1 - Bolton Construction and Service, LLC										
Construction Contract Detail Bid Items HUB Good-Faith Efforts	HUB Participation Change Ord	fers Evaluations Miles	stones							
Click on Evaluation link										
EVALUATION # TYPE SCO	ID DEPARTMENT	AGENCY	SCORE	RATING	STATUS	CONSTRUCTION STATUS	DUE	FINAL ACCEPTANCE	PROJECT COMPLETION	VERSION
12374 Bolton Construction and Service, LLC C 17-17127	1-01A-1 Administration	Administration General			DUE	Closeout	8/11/2017	6/12/2017		2

Evaluation

Instruction

Action 🚫 Clos 1. Instructions for completion of this form are outlined in the <u>State Building Commission Designer and Contractor Evaluation Procedures</u>. These procedures should be reviewed prior to completing this evaluation. Additional help is also available via HELP on the main menu bar. 2. Generate and Download the Evaluation Form (MS Excel) for this project 3. Open the downloaded worksheet in Microsoft Excel and complete the evaluation 4. Upload the Completed Evaluation Form (MS Excel) Click on link to download Interscope will automatically load the form. • The Package SCO ID# is validated against the SCO ID# found on the form. evaluation form • TOTAL SCORE on the form must be greater than 0. • The TOTAL SCORE is recorded in the Report section and the overall Rating is calculated and shown in the Summary section. • The uploaded form is then converted from Excel to PDF format, stored and available in the Report section. • The evaluation is recalculated each time a form is uploaded. NOTE: The upload button is not available if the evaluation has been completed. 5. Complete the "Report" Section 6. Use Action-> Save to record the evaluation 7. Include any additional comments or Supporting documentation below as appropriate Contractor Firm: Bolton Construction and Service, LLC Evaluation#: 12374 State Construction ID#: 17-17127-01A-1 Address: 1623 Old Louisburg Rd. Department: Administration Agency: Administration General Raleigh, NC 27604 Project Title: Test-Training 6/22/2017 Email: sco.interscope@doa.nc.gov **Owner Contact:** Contact(s): William E. Bolton IV Total Project Committment: \$276,000 Package Title: Test-Training 6/22/2017 Description: This is a test of program/project training for 6/22/2017 class Report Status: DUE Raw Score from Report: 0 Rating: UNRATED Report Type: Final Acceptance: 06/12/2017 Mark Report Complete?: Due Date: 08/11/2017 Notification of Report sent to Firm: Final Report Approved: Mark Report Cancelled?: Form Version: 2 Completed on: Last Update: 6/12/2017 3:15:00 PM Last Updater: System Merit Nomination • If the firm's performance rating on this project is EXCELLENT, an award nomination can be made to the State Building Commission.

Certificate of Merit nominations are reviewed by the State Construction Office and the State Building Commission and presented at the annual Construction Conference.

• You must attach a nomination letter to this evaluation under the Supporting Documentations tab.

NOTE: The checkbox will only appear if there is an EXCELLENT rating.

DATE: 6/12/2017 3:15:00 PM ULPARITION Administration AGENCT: Administration General SCO 108: 17-17127-01A-1

INSTRUCTIO

Bolton Construction and Service, LLC

1. COMPLETE ALL SECTIONS HIGHLIGHTED IN YELLOW

Complete the form and upload into Interscope

2. ENTER the FUTAL SCURE on LINE 11 on the INTERSCUPE UNACCEPTABLE: 0-150 FVALUATION FORM 3. RATE EACH CATEGORY USING THE EVALUATION CRITERIA POOR PERFORMANCE: 151-190 FOUND IN 01 NCAC 30E USE THE FOLLOWING NUMERICAL SCALE: ACTORY PERFORMANCE: 191-275 3 = EXCELLENT PERFORMANCE **CELLENT PERFORMANCE:** 276-300 2 = SATISFACTORY PERFORMANCE 1 = POOR PERFORMANCE 0 - NON PERFORMANCE 3. UPLOAD THIS COMPLETED FORM FOR REVIEW TOTAL SCORE UNACCEPTABLE 0 Administrative Code Relative Construction Question **Evaluation Category** RATINGSCORE Comments nporta Requirement Contract Reference Did the contractor manage the submittal process for NONE all submittals required by the project specifications 8 0 0 GC Article 5 in a timely and effective manner? Please enter a Did the contractor cooperate with other contractors 10 score between NONE GC Article 8 2 0 the designers and the owner's representative? 0 and 3. Did the contractor maintain qualified and effective з 10 0 0 NONE GC Article 8 supervision and personnel at the project site? Did the contractor have a construction quality control plan in place at the site and execute the plan in 10 0 NONE GC Articles 5, 8 4 0 compliance with contract documents, drawings and specifications? Did the contractor manage contract changes 8 0 NONE GC Article 13 5 0 effectively and efficiently? Did the contractor effectively plan, implement, Supplemental General 6 coordinate and execute the project work in a timely 10 0 NONE 0 Conditions fashion? Did the contractor close out the project in an effective manner including timely correction of any 7 punch list items and submission of required "as-built 8 0 0 NONE GC Articles 7, 20 marked-up construction documents, warranties and other required documentation? Did the contractor implement the HUB participation 8 8 0 0 NONE GC Article 24 contract requirements effectively? Did the contractor manage the construction site э including safety, cleanliness, orderliness of the site, э 0 0 NONE GC Articles 10, 19 logistics and staff decorum? Did the contractor make payments to subcontractors NONE GC Articles 11, 12 10 э 0 0 and suppliers in a timely manner? Did the contractor process contracts and payment 10 11 NONE SGCa 0 0 requests as indicated in the contract? Total Belative Value 100 Version 2, Jan 2012

STATE OF NORTH CAROLINA - DEPARTMENT OF ADMINISTRATION STATE CONSTRUCTION OFFICE CONTRACTOR EVALUATION MATRIX FOR INFORMAL CONSTRUCTION CONTRACTS

OVERALL SCORE RANGES



Evaluation
Instructions
1. Instructions for completion of this form are outlined in the State Building Commission Designer and Contractor Evaluation Procedures. These proceeding of the second state of the secon
2. Generate and Download the Evaluation Form (MS Excel) for this project
3. Open the downloaded worksheet in Microsoft Excel and complete the evaluation.
4. Upload the Completed Evaluation Form (MS Excel) Upload form by
• Interscope will automatically load the form.
 The Package SCO ID# is validated against the SCO ID# found on the form.
 TOTAL SCORE on the form must be greater than 0.
 The TOTAL SCORE is recorded in the Report section and the overall Rating is calculated and shown in the Summary section.
 The uploaded form is then converted from Excel to PDF format, stored and available in the Report section.
 The evaluation is recalculated each time a form is uploaded.
 NOTE: The upload button is not available if the evaluation has been completed.
5. Complete the "Report" Section
6. Use Action-> Save to record the evaluation
7. Include any additional comments or Supporting documentation below as appropriate



Destant

		CUCK
Check the box	File Uploader	to fin
to add file to		evalı
upload	Browse	
	Upload	
		NS
-	Cancel	
		nstruction :
		Louisburg
	Remove file(s) from List	
	10 upload riles.	NC 27604
	1 - [Browse] and select file	cope@doa
	2 - [Add File to List]	Bolton IV
Click upload	3 - [Upload File(s)] when ready to transmit files	and a second
file(s)	Description (
$\operatorname{Hec}(3)$	Description	
	Upload File(s)	
	Close	
	Raw Score from Report: 0	

Click browse to find your evaluation



Evaluation								
structions								
1. Instructions for completion of this form are outlined in the State Building Commission Designer and Contractor Evaluation Procedures. These procedures sh	hould be reviewed prior to completing this evaluation. Additional help is also available via HELP on the							
2. Generate and Download the Evaluation Form (MS Excel) for this project								
3. Open the downloaded worksheet in Microsoft Excel and complete the evaluation.								
4. Upload the Completed Evaluation Form (MS Excel)								
 Interscope will automatically load the form. 								
 The Package SCO ID# is validated against the SCO ID# found on the form. 	• The Package SCO ID# is validated against the SCO ID# found on the form.							
• TOTAL SCORE on the form must be greater than 0.								
• The TOTAL SCORE is recorded in the Report section and the overall Rating is calculated and shown in the Summary section.								
• The uploaded form is then converted from Excel to PDF format, stored and available in the Report section.								
• The evaluation is recalculated each time a form is uploaded.								
• NOTE: The upload button is not available if the evaluation has been completed.								
5. Complete the "Report" Section								
6. Use Action-> Save to record the evaluation								
7. Include any additional comments or Supporting documentation below as appropriate								
roject	Contractor							
Evaluation#: 12374	Firm: Bolton Construction and Service, LLC							
State Construction ID#: 17-17127-01A-1	Address: 1623 Old Louisburg Rd.							
Department: Administration	-							
Agency: Administration General	Raleigh, NC 27604							
Project Title: Test-Training 6/22/2017	Email: sco.interscope@doa.nc.gov							
Owner Contact:	Contact(s): William E. Bolton IV							
Total Project Committment: \$276,000								
Package Title: Test-Training 6/22/2017								
Description: This is a test of program/project training for 6/22/2017 class								
	lark report as							
ummary N	Nark report as							
uninary and a second								

Status: DUE Rating: UNRATED Final Acceptance: 06/12/2017 Due Date: 08/11/2017 Final Report Approved: Form Version: 2 Completed on: Last Update: 6/12/2017 3:15:00 PM Last Update: System

Inters

Mark report as final and check complete





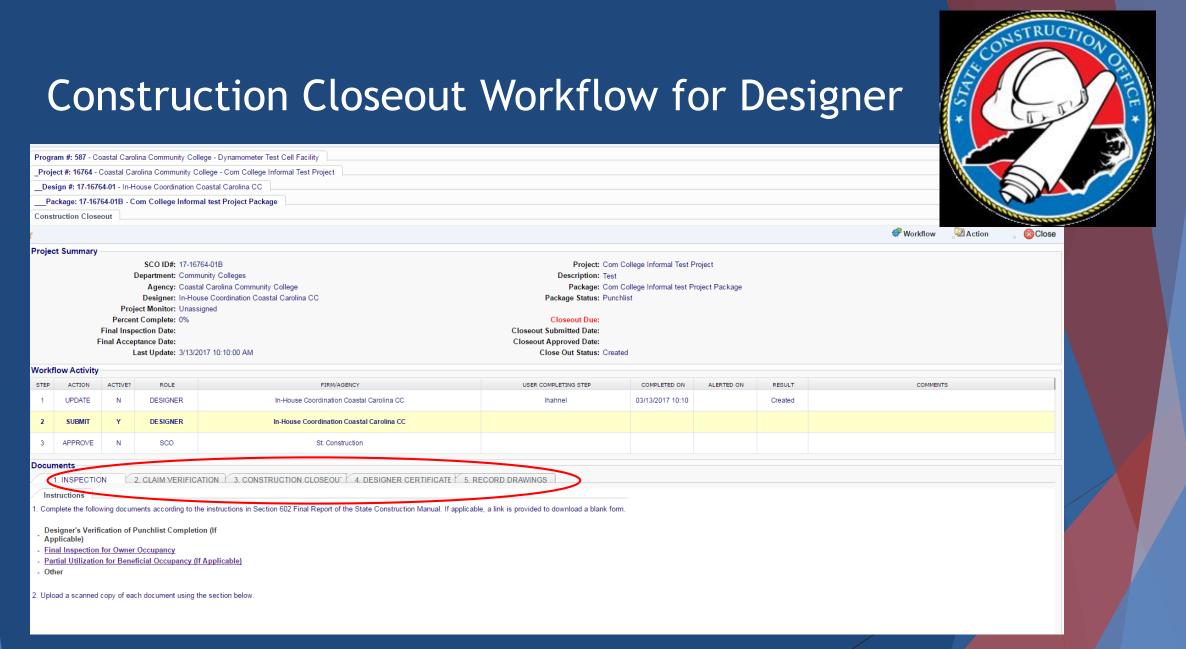
Project Level Closeout

		Carolina Community College - Dynamome								
		I Carolina Community College - Com Col								
Pro	ect Cost Estimate	e Project Type Funds Assign	ned Financial Worksheet	Contracts Primavera	Link Milestones	Closeout	ProjectEval	uations		
										000 C
Clos	e out Design / Const	truction								
	-									
1	Contracts:									
	Contract Cour	nterParty	Contract For Si	atus Contract Ou	Closed Ratings Present t?	? HUB Data Finalized?	Ready for Project Closeout			
	<u>17-16764-01</u> In-H	ouse Coordination Coastal Carolina CC	Design N	o SQ 5 Design ontract	N/A	N/A				
	17-16764-01B-1 Vend	dortest		on plete 🗸 🗸	1					
	Bypass Ratings? 📃									
2	Milestones:									
	I certify that proje	ect milestone data is entered and complete	te.							
3	Close Design / Constru	uction for this project:								
	Force Design / Constr	ruction Close Close out Design / Con	-terration							
	Force Design / Constr	Close out Design / Con	istruction							
Fina	ncial Closeout									
1	Design / Constructio	on closeout must be complete.								
2	All funds assigned to	o this project must be committed or re	eleased:							
	Project Financial Wo	orksheet Summary:								
	Assigned									
	Total Com	mitted: \$99,998.00								
	Available to Co		Release Uncommitted Funds							
	V	Vorksheet Detail								
Int	erscone Clos	eout Process								



Package Level

Program #: 587 - Coastal Carolina Community College - Dynamometer Test Cell Facility								
_Project #: 16764 - Coastal Carolina Community College - Com College Informal Test Project								
Design #: 17-16764-01 - In-House Coordination Co	oastal Carolina CC							
Package: 17-16764-01B - Com College Informa	al test Project Package							
Detail Plan Reviews Construction Contr	racts Monthly Progress Weekly Inspection Electrical C	ertificates and Inspections Construction Closeout Valuations	Milestones					
				🔇 Close				
- Closeout Summary								
Package Status: Punchlist								
Final Acceptance: Closeout Due:	Construction alconout in due 60 days ofter Final Asso	antenno Deto						
Closeout Status: Created								
Closeout Submitted:								
Closeout Approved:								
Last Update: 03/13/2017								
	Go to Construction Closeout Details							
Uploads Comments Project Managers								
Delete? Date 🛫 Type	File Name	Description	Uploaded By	y				
D found				Upload Files				
3/13/2017 10:10:28 AM	InterscopePlus 2.2.B.5_2017	0310 Copyright © 2017 - State of North Carolina : Department of Administrat	tion : State Construction Office	Report a Problem				
Interscope Closeout Process								



1. Inspection Documents Designer's Partial Utilization for Verification of Punch Final Inspection for **Beneficial Occupancy** list Completion (if Owner Occupancy (if applicable) applicable)



1. INSPECTION Final Inspection for Owner Occupancy

Documents	
1. INSPECTION 2. CLAIM VERIFICATION 3. CONSTRUCTION CLOSEOUT 4. DESIGNER C	ERTIFICATE: 5. RECORD DRAWINGS
Instructions	
1. Complete the following documents according to the instructions in Section 602 Final Report of the State Construction	ion Manual. If applicable, a link is provided to download a blank form.
 Designer's Verification of Punchlist Completion (If Applicable) Final Inspection for Owner Occupancy Partial Utilization for Beneficial Occupancy (If Applicable) Other 2. Upload a scanned copy of each document using the section below. 	Click here to be redirected to the document on the SCO website

SCONSTRUCTION OF

1. Inspection Final Inspection Owner Occupancy Form Link

SCO Final Inspection for Owner Occupancy

Associated Files

2.4 ==	=
	_
_	= -
	=
_	
	= 1

Final_insp_owner_occupy.docx

00 - 21**3.**01 N

Download 🛛

Click here to open the document





North Cavolina State Construction Office POINT APPORTA AUTORITATION FINAL INSPECTION FOR OWNER OCCUPANCY:		
Project:		
SCO Identification Number: Contract Com	mpletion Date:	
Project Owning Agency:		
Owning Agency's Requester:	Date:	
Designer's Statement:		
(Designar of Project) provides in owner and the State Construction Office that the proje evaluated and field inspected to assure that construct; requirements for final inspection to allow occupancy b;	ct has been ion meets contract y the owning agency.	
Designer's Represen Project Description:	tative Signature	
BACK-UP DATA: CONTRACTORS' APPROVAL DOCUMENTS:		
Contractor's statement of completion with request for designer's inspection:	Date N/A 🗖	
Designer's Pre-final Funch List Inspection with copies provided to the Owning Agency and State Construction Office:	Date N/A 🗖	
Designer provides the Owning Agency and the State Construction Office verification the punchlist has been completed:	Date N/A 🗖	
Scheduled Final Inspection by designer accompanied by the Owning Agency and the State Construction Office	Date N/A 🔲	
SCO (Rev. 02/25/10)		

North Carolina	
State Construction Office	
SCO Electrical Inspection (Certificate of Electrical Completion):	Date N/A 🔲
Certificate of Occupancy by Local Authority Having Jurisdiction: (Community College)	Date N/A 🗖
Installer's Fire Alarm System Record of	
Completion (Certification) as required by NFPA 72:	Date N/A
Installer's Sprinkler System Record of Material and Test Reports as required by:	
NFFA 13-(Sprinkler Systems) NFFA 14-(Standypte and Mose Systems) NFFA 20-(Centrifugal Fire Fumps) NFFA 20-(Water Tanks for Frivate Fire Protection) NFFA 24-(Frivate Fire Service Mains) Other: SCO Approval Letter Sprinkler System	Date N/A DAt
Designer's Inspection to Assure Life Safety Construction involving fire Protection Systems (Fire Alarm, Sprinkler, etc.), egress, fire rated walls and egress travel distances are constructed in accordance with contract	
documents:	Date N/A 🔲
Dept. of Labor Approval for Elevator:	Date N/A 🔲
Dept. of Labor Approval for Boiler & Pressure Vessels:	
Engr's. Verification Letter Fire Damper Operation	Date N/A 🔲
Health Dept. Inspection and Acceptance for Use:	Date N/A 🔲
Domestic Water Test Report and Acceptance for Use:	Date N/A 🔲
Laboratory Mood Certification:	Date N/A 🔲
Engineer's Approval of Test & Balance Report (TAB)	DateN/A 🔲
Engineer's Approval Battery Powered Emer. Devices	Date N/A 🔲
Engineer's Approval Emergency Generator Load Test	Date N/A 🔲
Engineer's Approval Electrical Svc Grnd Test Rpt	Date N/A 🔲
Backflow Preventer Certification	Date N/A 🔲
Engineer's Approval Stair/Ramp Survey	Date N/A 🔲
Engineer's Approval Site Survey (DENR)	Date N/A 🔲

SCO (Rev. 02/25/10)



Designer's Approval: Date: Signature: SCO Approval: Date: _____ Signature:

North Carolina State Construction Office Metal Building Manufacturer's Warranty Date ____ Roofing Manufacturer's Warranty Date _____ N/A Date _____ N/A Date _____ N/A Commissioning Engineer's Approval Lightning Protection UL Master Label Special Inspector's Final Report/Resolutions Date Dept. of Agriculture Approval for Fuel Tanks: Date Owner's Assumption of Responsibility for Maintenance, Neat, Utilities, and Insurance. Comments: N/A 🔲 Date Established Date for Guarantees and Warranties. Date ____ N/A 🔲 Cancellation of Contractors' Insurance Carriers Public Liability, Property Damage and Builders' Risk)

N/A 🔲

N/A 🔲

Date _____N/A 🔲

N/A 🗖

SCO (Rev. 02/25/10)





1. Inspection Partial Utilization of Beneficial Occupancy (If Applicable)

1. INSPECTION 2. CLAIM VERIFICATION 3. CONSTRUCTION CLOSEOUT 4. DESIGNER CERTIFICATE: 5. RECORD DRAWINGS

Instructions

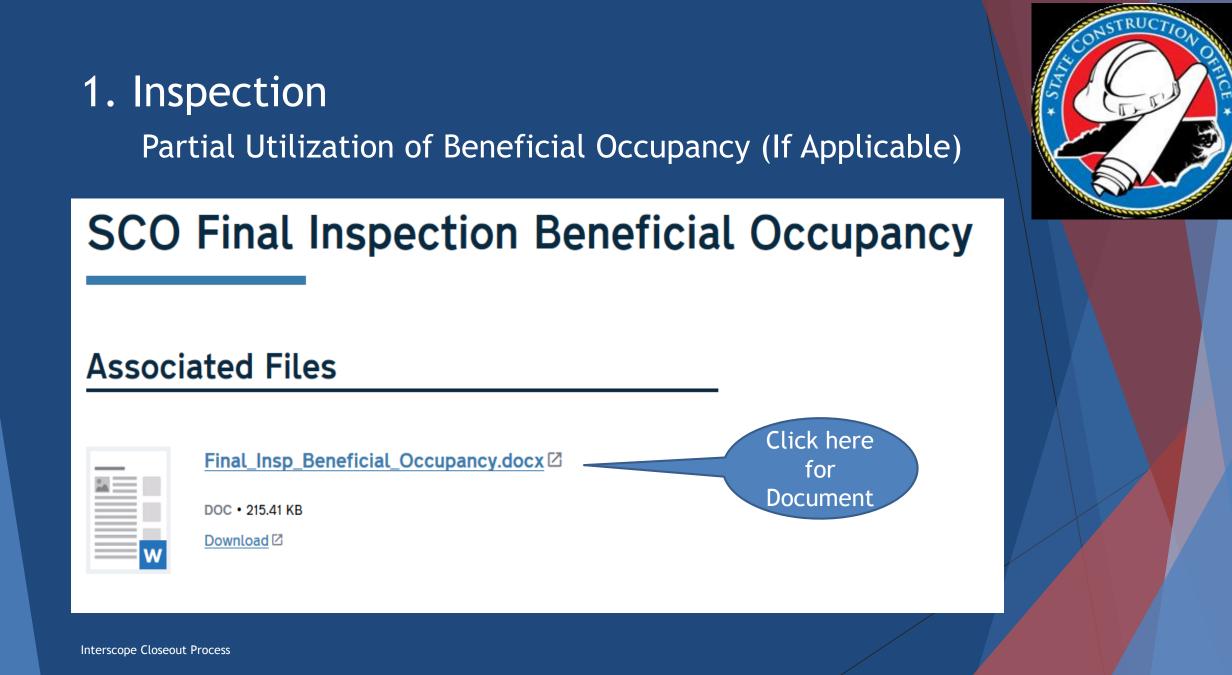
. Complete the following documents according to the instructions in Section 602 Final Report of the State Construction Manual. If applicable, a link is provided to download a blank form.

- Designer's Verification of Punchlist Completion (If Applicable)
- Final Inspection for Owner Occupancy
- Partial Utilization for Beneficial Occupancy (If Applicable)
- Other

Upload a scanned copy of each document using the section below.

Click here to be redirected to the SCO website Form

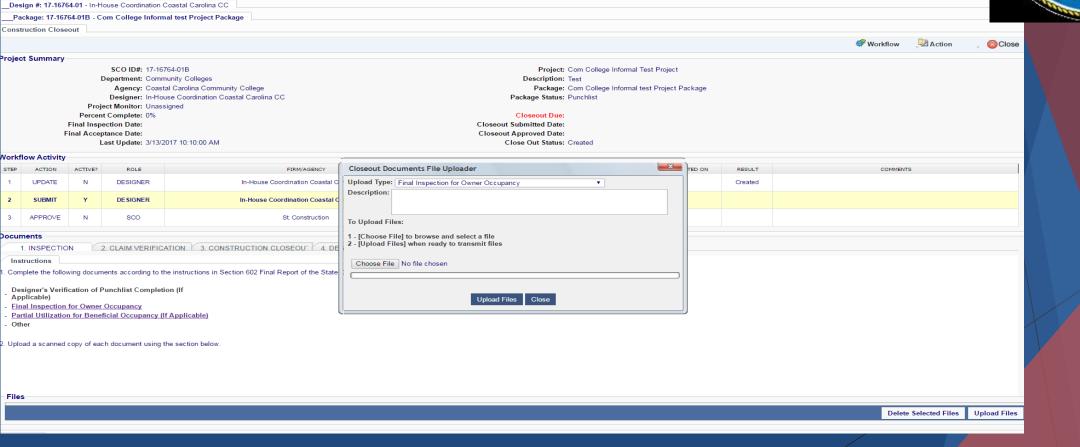






	EVENE AND	Date 37,4 Date 37,4	
LEAR LEAR	Antimo Office see Bate	State Const:	2 Service metion Office

1. INSPECTION Closeout Document Upload



Interscope Closeout Process

Project #: 16764 - Coastal Carolina Community College - Com College Informal Test Project

2. Claim Verification

Refer to Section 506-Constuction Claims in the State Construction Manual

Yes or No question regarding claims



2. Claim Verification

Documents	
1. INSPECTION 2. CLAIM VERIFICATION 3. CONSTRUCTION CLOSEOUT 4. DESIGNER CERTIFICATE: 5. RECORD DRAWINGS	100
Instructions	
Refer to Section 506 - Construction Claims in the State Construction Manual.	
Were there any verified claims against this project based on Article 20 of the General Conditions ?	



3. Construction Closeout



Appendix E-Contractor's Contractor's MBE Consent of Affidavit of Final Pay Affidavit of Surety of Final Documentation Payment of Application Release of Payment Debts and for Contract Liens Claims Payments

Documents	
1. INSPECTION 2. CLAIM VERIFICATION 3. CONSTRUCTION CLOSEOUT 4. DESIGNER CERTIFICATE: 5. RECORD DRAWINGS	
Instructions	Channes .
1. Complete the following documents according to the instructions in Section 602 - Final Report, Exhibit G of the State Construction Manual. If applicable, a link is provided to download a blank form.	
Final Pay Application Application Consent of Surety of Final Payment	
- Contractor's Affidavit of Release of Liens Click here to be	
- Contractor's Affidavit of Payment of Debts and Claims taken to SCO	
Appendix E - MBE Documentation for Contract Payments website for form	
- List of Subcontractors and Suppliers	
- Other	
2. Upload a scanned copy of each document using the section below.	

Consent of Surety of Final Payment

Associated Files

	consent_surety.do	Click here to
	DOC • 29 KB	open document
w	Download 2	

Consent of Surety Document

	Owner	
	Designer	
CONSENT OF SURETY	Contractor	SCO ID #
COMPANY TO FINAL	Surety	
PAYMENT For Use with State of North Carolina Projects	Other	
PROJECT Name & Location:		
TO: (OWNER)	ONTRACT FOR:	1
Ĭ		
c	ONTRACT DATE:	
CONTRACTOR:		
on bond of (here insert name and address of cor	ntractor)	CONTRACTOR
hereby approves of the final payment to the cont contractor shall not relieve the surety company of address of owner)	tractor, and agrees th of any of its obligation	hat final payment to the ns to (here insert name and
		OWNER
as set forth in said surety company's bond.		
IN WITNESS WHEREOF, the surety company has hereunto set its hand th	is day of 20	
Suraty Co		
Sullety CO.	mpany	
	of Authorized	



(Visible Seal):

Documents	
1. INSPECTION 2. CLAIM VERIFICATION 3. CONSTRUCTION CLOSEOUT 4. DESIGNER CERTIFICATE: 5. RECORD DRAWINGS	and the second s
Instructions	
1. Complete the following documents according to the instructions in Section 602 - Final Report, Exhibit G of the State Construction Manual. If applicable, a link is provided to download a blank form.	
- Final Pay Application	
<u>Consent of Surety of Final Payment</u> Click here for	
<u>Contractor's Affidavit of Release of Liens</u> link on SCO	
- <u>Contractor's Affidavit of Payment of Debts and Claims</u> website to	
- Appendix E - MBE Documentation for Contract Payments document	
- List of Subcontractors and Suppliers	
- Other	
2. Upload a scanned copy of each document using the section below.	

Contractor's Affidavit of Release of Liens

Associated Files





Affidavit of Release of Liens

	Owner	
	Designer	
CONTRACTOR'S	Contractor	CodeItem_
AFFIDAVIT OF	Surety	
RELEASE OF LIENS	Other	

For Use with State of North Carolina Projects

TO: (OWNER)

CONTRACT FOR:
 CONTRACT DATE:

SECTION 316

SCO PROJECT ID:

PROJECT INFORMATION: (Name & Location)

State of:

County of:

The undersigned, pursuant to Article 36 of the General Conditions of the Contract, hereby certifies that to the best of his knowledge, information and belief, the Releases or Waivers of Lien attached hereto include the contractor, all subcontractors, all suppliers of materials and equipment, and all performers of work, labor or services who have or may have liens against any property of the owner arising in any manner out of the performance of the contract referenced above.

SUPPORTING DOCUMENTS	CONTRACTOR
ATTACHED HERETO:	Address:
	Ву
	Subscribed and

sworn to before me this day of

20

Signature Notary Public:

Printed Name of Notary Public:

My Commission Expires:



D	ocuments					
_	1. INSPECTION	2. CLAIM VERIFICATION	3. CONSTRUCTION CLOSEOUT	4. DESIGNER CERTIFICATE:	5. RECORD DRAWINGS	
7	Instructions					

1. Complete the following documents according to the instructions in Section 602 - Final Report, Exhibit G of the State Construction Manual. If applicable, a link is provided to download a blank form.

- Final Pay Application
- Consent of Surety of Final Payment
- Contractor's Affidavit of Release of Liens
- Contractor's Affidavit of Payment of Debts and Claims
- Appendix E MBE Documentation for Contract Payments
- List of Subcontractors and Suppliers
- Other

2. Upload a scanned copy of each document using the section below.

Click here for link to document on SCO website



Contractor's Affidavit of Payment of Debts and Claims

Associated Files



affidavit_debts_claims.doc 🛛

Click here to open document

I	Owner	
	Designer	
CONTRACTOR'S	Contractor	Code Item
AFFIDAVIT OF PAYMENT	Surety	
OF DEBTS AND CLAIMS	Other	

For Use with State of North Carolina Projects

TO (OWNER)

CONTRACT FOR:
 CONTRACT DATE:

PROJECT INFORMATION:

Name & Location:

State of:

County of:

The undersigned, pursuant to Article 36 of the General Conditions of the Contract, hereby certifies that, he has paid in full or has otherwise satisfied all obligations for all materials and equipment furnished, for all work, labor and services performed, and for all known indebtedness and claims against the contractor for damages arising in any manner in connection with the performance of the contract referenced above for which the owner or his property might in any way be held responsible.

- SUPPORTING DOCUMENTS ATTACHED HERETO: 1. Consent of Surety to Final Payment. Whenever surety is involved, Consent of Surety is required. Indicate attachment: (yes) (no).
 - The following supporting documents should be attached hereto if required by the owner
 - а
 - Contractor's Release or Waiver of Liens, conditional upon receipt of final payment. Separate Releases or Waivers of Liens from subcontractors and material and equipment b. suppliers to the extent required by the owner, accompanied by a list thereof.
 - С. Contractor's Affidavit of Release of Liens.

CONTRACTOR: Address:

Subscribed and sworn to before me this __day of _____ 20__

Signature of Notary Public:

Printed Name of Notary Public:


My Commission Expires:



Documents	
1. INSPECTION 2. CLAIM VERIFICATION 3. CONSTRUCTION CLOSEOUT 4. DESIGNER CERTIFICATE: 5. RECORD DRAWINGS	
Instructions	
1. Complete the following documents according to the instructions in Section 602 - Final Report, Exhibit G of the State Construction Manual. If applicable, a link is provided to download a blank form.	
- Final Pay Application	
- Consent of Surety of Final Payment Contractor's Affidavit of Belease of Liens Click here to be	
Appendix E - MBE Documentation for Contract Payments Website document website document	
- Other	
2. Upload a scanned copy of each document using the section below.	

Appendix E - MBE Documentation for Contract Payments

Associated Files





APPENDIX E

MBE DOCUMENTATION FOR CONTRACT PAYMENTS

Prime Contractor/Architect: _____

Address & Phone: _____

Project Name: _____

SCO Project ID: _____

Pay Application #: _____ Period: _____

The following is a list of payments made to Minority Business Enterprises on this project for the above-mentioned period.

MBE FIRM NAME	* TYPE OF MBE	AMOUNT PAID THIS MONTH (With This Pay App)	TOTAL PAYMENTS TO DATE	TOTAL AMOUNT COMMITTED

*Minority categories: Black (B), Hispanic (H), Asian American (AA), American Indian (AI), White Female (WF), Socially and Economically Disadvantaged (SED)

Approved/Certified By:

Name

Date

Title

Signature

SUBMIT WITH EACH PAY REQUEST - FINAL PAYMENT - FINAL REPORT

Once documentation has been gathered, Upload your information.

Closeout Documents File Uploader	X
Upload Type: Other	
Description:	
To Upload Files:	
1 - [Choose File] to browse and select a file	
2 - [Upload Files] when ready to transmit files	
	Browse
	<u> </u>
Upload Files Close	



Documents	
1. INSPECTION 2. CLAIM VERIFICATION 3. CONSTRUCTION CLOSEOUT	4. DESIGNER CERTIFICATE: 5. RECORD DRAWINGS
Instructions	
1. Was a Flood Plain Permit required on this project ? Be sure ◎ Yes ◎ No	to answer question # 1.
If YES, the following documents must be provided: Flood Plain Certificate of Compliance, Flood	d Plain Elevation Certificate
 Complete the following documents according to the instructions in the State Construction Manual <u>Certificate of Compliance</u> <u>Certificate of Completion</u> <u>Flood Plain Certificate of Compliance</u> <u>Flood Plain Elevation Certificate</u> Other 	A link is provided to download a blank form.
2. Upload a scanned copy of each certificate as a separate document using the section below.	
Files	





SECTION 324

SCO CERTIFICATE OF COMPLIANCE;

PROJECT:	
LOCATION:	
BUDGET CODE:	ITEM:
SCO PROJECT ID:	
OWNER:	
TYPE OF CONTRACT:	FINAL AMOUNT:
DATE OF FINAL ACCEPTANCE:	
CONTRACTOR:	

I (we) certify that the work on the above-referenced project has been inspected in accordance with Chapter 133, Article 1, of the General Statutes, and that:

(1) The inspections of the construction, repairs or installations have been conducted with the degree of care and professional skill and judgment ordinarily exercised by a member of my (our) profession; and

(2) to the best of my (our) knowledge, and in my (our) professional opinion as an architect or engineer, the contractor has fulfilled the obligations of such plans, specifications and contract.

Signed this _____ day of _____, 20____

Designer Signature

(SEAL)_

Designer Name

Discipline/Title

March 2009



Documents	
1. INSPECTION 2. CLAIM VERIFICATION 3. CONSTRUCTION	ON CLOSEOUT 4. DESIGNER CERTIFICATE: 5. RECORD DRAWINGS
Instructions	
4. West a Fland Dista Dennik as aviand an Akia analisek O	
1. Was a Flood Plain Permit required on this project ?	
● Yes ● No	
If YES, the following documents must be provided: Flood Plain Certificate of C	Compliance, Flood Plain Elevation Certificate
 Complete the following documents according to the instructions in the State Construction of Compliance <u>Certificate of Completion</u> <u>Flood Plain Certificate of Compliance</u> 	onstruction Manual. A link is provided to download a blank form. Click here for document link
- Flood Plain Elevation Certificate	
- Other	
Upload a scanned copy of each certificate as a separate document using the s	ection delow.

Documents	
1. INSPECTION 2. CLAIM VERIFICATION 3. CONSTRUCTION CLOSEOUT 4. DESIGNER CERTIFICATE 5. RECORD DRAWINGS	
Instructions	
1. Was a Flood Plain Permit required on this project ?	
Yes No No No	
If YES, the following documents must be provided: Flood Plain Certificate of Compliance, Flood Plain Elevation Certificate	
1. Complete the following documents according to the instructions in the State Construction Manual. A link is provided to download a blank form.	
- Certificate of Compliance	
- Certificate of Completion	
- Flood Plain Certificate of Compliance Click to link to	
- <u>Flood Plain Elevation Certificate</u> document	
- Other	

2. Upload a scanned copy of each certificate as a separate document using the section below.

Flood Plain Certificate of Compliance

Associated Files

2.4 ==	_
	_
	_
	-
	_
	_
	_
	= 14

Certificate of Compliance.doc

DOC • 30.5 KB

Download 🛽

Click here to open document



к <i></i>	NC DEPARTI OFFICE OF CERTIFIC	MENT OF ADMIN F STATE CONST CATE OF COMP RUCTION IN A F	NISTRATION RUCTION	N	
AGENCY:					
PROJECT:					
SCO ID#:		BUDGET COD	E:	ITEM	#:
PROJECT DESCRIPT					
Pursuant to Section 7	, H, Executive Or	der No. 123, Uni	form Floodg	blain Mana	gement Poli t project.
	nce for constructio d to be in compli	der No. 123, Uni n is hereby issue iance with the p by:	d for the ab	ove subjec Executive	t project. Order No.
Pursuant to Section 7 Certificate of Complian The project is certifie Uniform Floodplain Ma	nce for constructio d to be in compli anagement Policy	der No. 123, Uni n is hereby issue iance with the p by:	d for the ab	ove subjec Executive	t project.
Pursuant to Section 7 Certificate of Complian The project is certifie Uniform Floodplain Ma (Architect	nce for constructio d to be in compli	der No. 123, Uni n is hereby issue iance with the p by: ignature) Agency:	d for the ab rovisions of Date:	ove subjec	t project. Order No.





Documents	
1. INSPECTION 2. CLAIM VERIFICATION 3. CONSTRUCTION	ON CLOSEOUT 4. DESIGNER CERTIFICATE: 5. RECORD DRAWINGS
Instructions	
1. Was a Flood Plain Permit required on this project ?	
Yes ONO If YES, the following documents must be provided: Flood Plain Certificate of C	Compliance, Flood Plain Elevation Certificate
1. Complete the following documents according to the instructions in the State Co	onstruction Manual. A link is provided to download a blank form.
- Certificate of Compliance	
- Certificate of Completion	
- Flood Plain Certificate of Compliance	Click here to link to
- Flood Plain Elevation Certificate	FEMA
- Other	
2. Upload a scanned copy of each certificate as a separate document using the s	ection below.

😵 FEMA

Navigation

Q Search

🕥 Languages

/lultimedia (Photos, Video, and Audio)

- Multimedia Collections
- Documents and Resources
- Document Collections
- Photo, Video Use Guidelines

National Flood Insurance Program Elevation Certificate and Instructions

3

FEMA

LEVATION CERTIFICAT

The National Flood Insurance Program (NFIP) Elevation Certificate (EC) (FEMA form 086-0-33) is an administrative tool of the NFIP which is to be used to provide elevation information necessary to ensure compliance with community floodplain management ordinances, to determine the proper insurance premium rate, or support a request for a Letter of Map Amendment (LOMA) or a Letter of Map Amendment based on fill (LOMR-F).

This document is referenced in the NFIP <u>Flood Insurance Manual</u> (Special Certifications Section). This form is fillable and can be completed in either Adobe Acrobat Pro or Adobe Reader and saved.

Note: Completing Section B of the Elevation Certificate (Item B12) requires up-to-date information on Coastal Barrier Resources System (CBRS) boundaries and prohibition dates. Those shown on Flood Insurance Rate Maps are for information purposes only. For the most current and best available CBRS maps and boundary data, please go to the U.S. Fish and Wildlife Service (FWS) <u>CBRS Mapper</u>. The FWS website also provides additional information regarding CBRA <u>property determinations</u>.

	Size	Publication Date
FEMA Form 086-0-33	2.71M	May 1, 2017
Elevation Certificate Form Only	2.91M	December 1, 2016

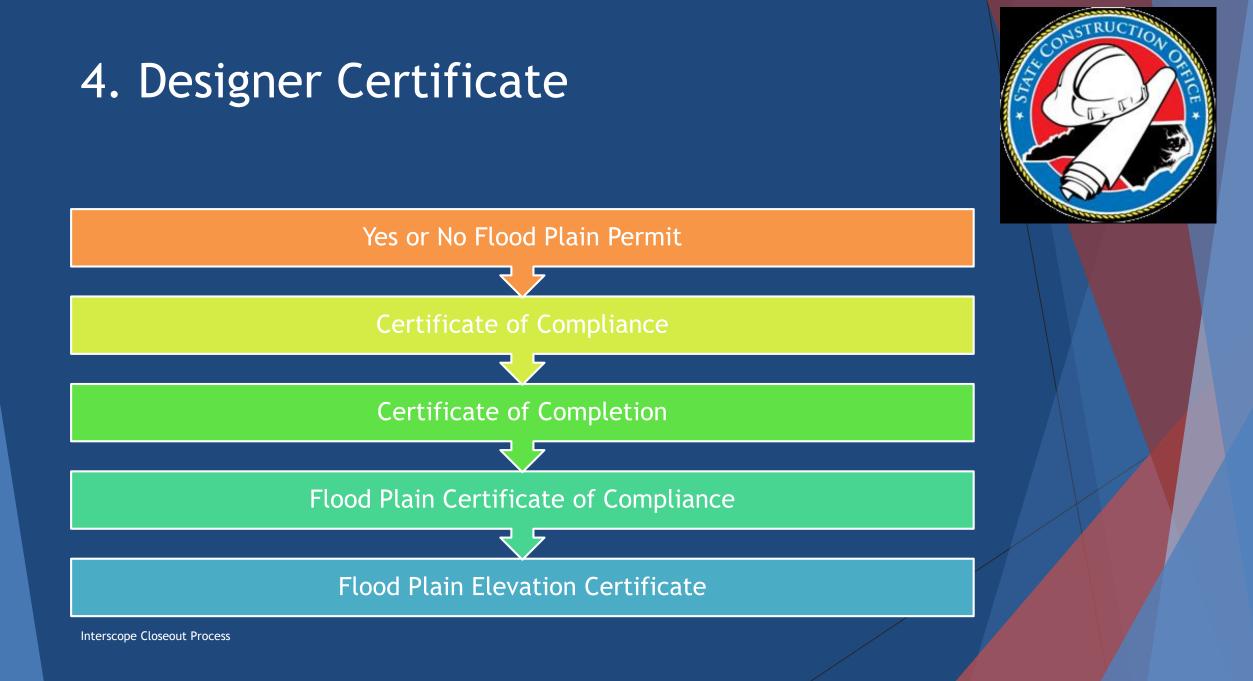
Resource Type: Form Last Updated: June 12, 2017

🚀 Share This Page.

Home Download Plug-ins About Us Privacy Policy Office of the Inspector General Strategic Plan Whitehouse.gov DHS.gov Ready.gov USA.gov DisasterAssistance.gov

Official website of the Department of Homeland Security





5. RECORD DRAWINGS

-[)0	cu	Im	eı	nts	
	~~	~~		~		

1. INSPECTION 2. CLAIM VERIFICATION 3. CONSTRUCTION CLOSEOUT 4. DESIGNER CERTIFICATES 5. RECORD DRAWINGS

Instructions Disk Label Transmissions

As Built Drawings	should be	mailed as	soon as	possible	to:
-------------------	-----------	-----------	---------	----------	-----

Final Reports State Construction Office 1307 Mail Service Center Raleigh, NC 27699-1307

***ALL PDF drawings must be signed, sealed and dated in order to be approved.

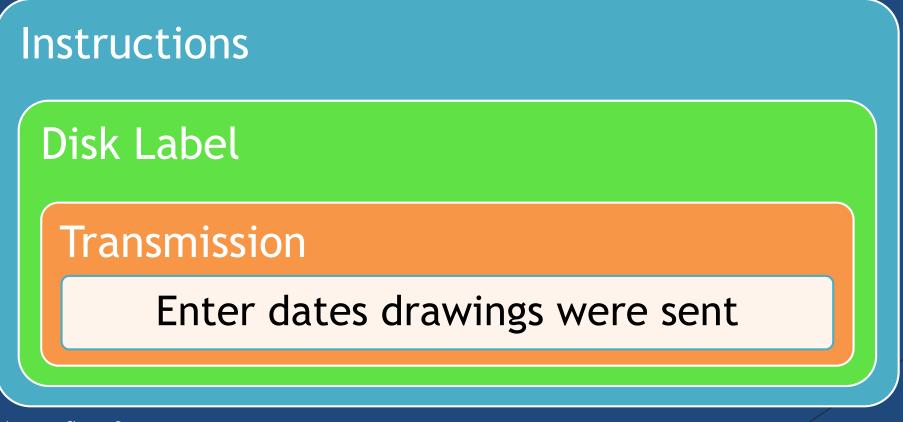
One full set of specifications and drawings shall be saved in Adobe Acrobat (.pdf) format, and one full set on a separate CD or DVD saved in a (.dwg) format such as AutoCad or a similar system.

The digital media disk shall be labeled with the project's SCO State ID number, project name and location, the owning agency's name, the designer's name and the format of files included in CD.

Note: One paper copy of the As-Built drawings and specifications with Designers seals shall be provided for the owner's own use and archiving, see previous section 601.1.3 for additional owner's requirements. SCO no longer requires a hard copy of the As-Built drawings.

See the Transmissions tab for detailed instructions on CD creation.

5. Record Drawings





The Designer must submit the closeout to SCO for final approval

Progra	m #: 587 - Co	astal Carol	lina Community Co	llege - Dynamometer Test Cell Facility										
_Proje	ct #: 16764 - C	Coastal Ca	rolina Community C	College - Com College Informal Test Project										
_Des	gn #: 17-1676	4-01 - In-H	ouse Coordination	Coastal Carolina CC										
Pa	kage: 17-1676	64-01B - C	om College Inform	nal test Project Package										
Const	uction Close	out												
									💞 Workflow	Action	Close			
Proiec	Summary -													
,	,		SCO ID#: 17-16	764-01B	Project: Com Co	ollege Informal Test P	roject							
		[Department: Com	nunity Colleges	Description: Test									
				tal Carolina Community College		ollege Informal test Pr	oject Package							
		Droi	Designer: In-Ho ect Monitor: Unas	use Coordination Coastal Carolina CC	Package Status: Punchlis	st								
			t Complete: 0%	signed	Closeout Due:									
	1		ection Date:		Closeout Submitted Date:									
	Fi		otance Date:		Closeout Approved Date:									
	Last Update: 3/13/2017 10:10:00 AM Close Out Status: Created													
Workfl	Yorkflow Activity													
STEP	ACTION	ACTIVE?	ROLE	FIRM/AGENCY	USER COMPLETING STEP	COMPLETED ON	ALERTED ON	RESULT	COMMENT	3				
1	UPDATE	Ν	DESIGNER	In-House Coordination Coastal Carolina CC	Ihahnel	03/13/2017 10:10		Created						
2	SUBMIT	Y	DESIGNER	In-House Coordination Coastal Carolina CC										
3	APPROVE	N	SCO	St. Construction										
Docum	ents													
1	INSPECTIO	N	2. CLAIM VERIFIC	ATION 3. CONSTRUCTION CLOSEOU 4. DESIGNER CERTIFICATE 5. RI	ECORD DRAWINGS									
Inst	ructions										_			
Refer to	Section 506	- Constru	ction Claims in th	e State Construction Manual.										
Were th	ere any verifi ject based or	ed claims	against OYes	No										
	Conditions		o or the											
Files														
i nes	0.175			TYPE FILE NAME	DESCRIPTIC	DN	UPLOADE	D BY Delete	2					
	DATE	·		THE NAME	DESCRIPTIC		OFLOADE	Delete:						



Closeout Workflow

5 alerts created for users: N/A (interscope@doa.nc.gov) lhahnel-submitter (leaanne.hahnel@doa.nc.fov) fwahby_o (Fady.Wahby@doa.nc.gov) kjackson_o (kent.jackson@doa.nc.gov) rtalley_o (Robert.Talley@doa.nc.gov) Construction Closeout has been submitted by Ihahnel-des __Design #: 17-17127-01 _____ Agency: Administration General Package: 17-17127-01A - Test-Training 6/22/2017 Construction Closeout Workflow Action Project Summary SCO ID#: 17-17127-01A Project: Test-Training 6/22/2017 Department: Administration Description: Test-Training 6/22/2017 Package: Test-Training 6/22/2017 Agency: Administration General Designer: In-House Design by Department of Administration Package Status: Closeout Project Monitor: N/A Percent Complete: 100% Closeout Due: 8/11/2017 Date: 06/12/2017 Final Inspection Date: 06/09/2017 SCO must Final Acceptance Date: 06/12/2017 Date: tatus: Submitted Last Update: 6/12/2017 4:16:00 PM Workflow Activity approve STEP ACTION ACTIVE? ROLE FIRM/AGENCY COMPLETED ON ALERTED ON RESULT COMMENTS UPDATE DESIGNER In-House Design by Department of Administration Ihahnel 06/12/2017 11:07 Created 06/12/2017 16:15 2 SUBMIT DESIGNER In-House Design by Department of Administration Ihahnel-des Submitted sco 3 APPROVE St. Construction Documents 2. CLAIM VERIFICATION 7. CONSTRUCTION CLOSEOUT 4. DESIGNER CERTIFICATE? 5. RECORD DRAWINGS 1. INSPECTION Instructions 1. Complete the following documents according to the instructions in Section 602 Final Report of the State Construction Manual. If applicable, a link is provided to download a blank form. Designer's Verification of Punchlist Completion (If Applicable)

- Final Inspection for Owner Occupancy
- Initial inspection for Owner Occupancy
- Partial Utilization for Beneficial Occupancy (If Applicable)
- Other

2. Upload a scanned copy of each document using the section below.



Closeout Workflow

12 alerts created for users: dholmes_des (dalton.holmes@doa.nc.gov) fwahby_des (fady.wahby@doa.nc.gov) hbotros_des (hany.botros@doa.nc.gov) lhahnel-des (leaanne.hahnel@doa.nc.gov) rtalley_des (robert.talley@doa.nc.gov) tblackwell@doa.nc.gov) (leaanne.hahnel@doa.nc.gov) rtalley_des (robert.talley@doa.nc.gov) tblackwell@doa.nc.gov) (leaanne.hahnel@doa.nc.gov) rtalley_des (robert.talley@doa.nc.gov) tblackwell@doa.nc.gov) (leaanne.hahnel@doa.nc.gov) fwahby_o (Fady.Wahby@doa.nc.gov) kjackson_o (kent.jackson@doa.nc.gov) rtalley_o (Robert.Talley@doa.nc.gov) mgioielli (Mike.Gioielli@doa.nc.gov) ggullatt (george.gullatt@doa.nc.gov) Construction Closeout has been approved by lhahnel The status of all construction contracts under this package has been changed to: 'Complete'

Program #: 14293 - Administration General - Test-Training 6/22/2017	
Project #: 17127 - Administration General - Test-Training 6/22/2017	
Package: 17-17127-01A - Test-Training 6/22/2017	



SCO ID#: 17-17127-01A Department: Administration Agency: Administration General Designer: In-House Design by Department of Administration Project Monitor: IV/A Percent Complete: 100% Final Inspection Date: 06/09/2017 Final Acceptance Date: 06/12/2017 Last Update: 6/12/2017 4:16:00 PM Project: Test-Training 6/22/2017 Description: Test-Training 6/22/2017 Package: Test-Training 6/22/2017 Package Status: Complete Closeout Due: 8/11/2017 Closeout Submitted Date: 06/12/2017 🚫 Close

Closeout Submitted Date: 06/12/2017 Closeout Approved Date: 06/13/2017 Close Out Status: Approved

Workflow Activity

STEP	ACTION	ACTIVE?	ROLE	FIRM/AGENCY	USER COMPLETING STEP	COMPLETED ON	ALERTED ON	RESULT	COMMENTS
1	UPDATE	N	DESIGNER	In-House Design by Department of Administration	lhahnel	06/12/2017 11:07		Created	
2	SUBMIT	N	DESIGNER	In-House Design by Department of Administration	lhahnel-des	06/12/2017 16:15	06/12/2017 16:16	Submitted	
3	APPROVE	N	SCO	St. Construction	Ihahnel	06/13/2017 10:09		Approved	

Documents

1. INSPECTION 2. CLAIM VERIFICATION 3. CONSTRUCTION CLOSEOUT 4. DESIGNER CERTIFICATES 5. RECORD DRAWINGS

Instructions

1. Complete the following documents according to the instructions in Section 602 Final Report of the State Construction Manual. If applicable, a link is provided to download a blank form.

- Designer's Verification of Punchlist Completion (If Applicable)

Final Inspection for Owner Occupancy

- Partial Utilization for Beneficial Occupancy (If Applicable)

- Other

2. Upload a scanned copy of each document using the section below.

Package Closeout

Package status automatically changes to complete

Progra	m #: 587 - Co	astal Carol	ina Community College	- Dynamometer Test Cell Facility						
_Proje	ct #: 16764 - C	Coastal Car	olina Community Colleg	ge - Com College Informal Test Project						
_Des	gn #: 17-1676	4-01 - In-H	ouse Coordination Coas	stal Carolina CC						
Pa	kage: 17-1676	64-01B - C	om College Informal t	est Project Package						
Const	uction Close	out								
									6	Close
Proiec	Summary -									
		Proje Percen Final Inspe inal Accep	Designer: In-House ect Monitor: Unassigne t Complete: 100% ection Date: 03/13/201 tance Date: 03/13/201	ty Colleges arolina Community College Coordination Coastal Carolina CC ed 7 7	Description: Tes	m College Informal test F mplete 2/2017 13/2017				
		L	ast Update: 3/13/2017	12:52:00 PM	Close Out Status: Ap	proved				
Workfl	ow Activity									
STEP	ACTION	ACTIVE?	ROLE	FIRM/AGENCY	USER COMPLETING STEP	COMPLETED ON	ALERTED ON	RESULT	COMMENTS	
1	UPDATE	Ν	DESIGNER	In-House Coordination Coastal Carolina CC	Ihahnel	03/13/2017 10:10		Created		
2	SUBMIT	N	DESIGNER	In-House Coordination Coastal Carolina CC	testCC	03/13/2017 12:52	03/13/2017 12:53	Submitted		
3	APPROVE	N	SCO	St. Construction	Ihahnel	03/13/2017 12:55		Approved		
Docum	ents									
1 UPDATE N DESIGNER In-House Coordination Coastal Carolina CC Ihahnel 03/13/2017 10:10 Created 2 SUBMIT N DESIGNER In-House Coordination Coastal Carolina CC testCC 03/13/2017 12:50 Submitted										



Closeout-Designer must logon to submit construction closeout



De	sign #: 17-171	27-01	Agency: Admir	nistration General						
Р	ackage: 17-17	127-01A - T	est-Training 6/22	2017						
Cons	ruction Close	out								
r -									Workflow	
Proje	t Summary								A CONTRACTOR OF	
				t: 17-17127-01A		roject: Test-Training 6/				
			-	# Administration r. Administration General		iption: Test-Training 6/: :kage: Test-Training 6/:				
				. Administration General		tatus: Closeout	22/2011	٨	dd any commonte	
			Project Monitor	n N/A	-			A	dd any comments	
			ercent Complete			it Due: 8/11/2017		bol	ow click "workflow	
			I Inspection Date Acceptance Date		Closeout Submitted Closeout Approved			Dell		
		- mai		x 6/12/2017 4:09:00 PM	Close Out Status: Created				and submit"	
Work	low Activity								and submit	
STEP	ACTION	ACTIVE?	ROLE	FIRM/AGENCY	USER COMPLETING STEP	COMPLETED ON	ALERTED ON	RESULT	COMMENTS	
1	UPDATE	N	DESIGNER	In-House Design by Department of Administration	Ihahnel	06/12/2017 11:07		Created		
2	SUBMIT	Y	DESIGNER	In-House Design by Department of Administration					test with designer logon to submit	
3	APPROVE	N	SCO	St. Construction						
Docu	nents									
	1. INSPECTIO	N 2	CLAIM VERIFIC	ATION 3. CONSTRUCTION CLOSEOUT 4. DESIGNER CERTIFICATES 5. RECORD DRAWINGS						
Ins	tructions									
1. Complete the following documents according to the instructions in Section 602 Final Report of the State Construction Manual. If applicable, a link is provided to download a blank form.										
- De	signer's Verifi	cation of P	Inchlist Completi	ion (If Applicable)						
	al Inspection									
		tor Benefi	cial Occupancy (I	f Applicable)						
- Ot	ier									
2.116	ad a accord	conv of oor	h document usin	a the section below						

Upload a scanned copy of each document using the section below.



Closeout Workflow

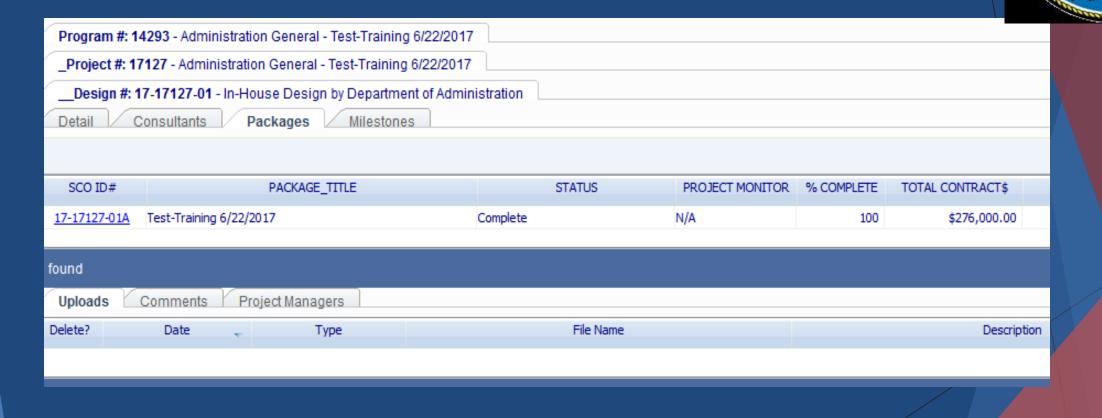
De	sign #: 17-171	27-01	Agency: Admi	nistration General									
Pi	ckage: 17-17	127-01A - 1	Test-Training 6/22	/2017									
Const	ruction Close	out											
										💞 Workflow	Action	🚫 Close	
roje	t Summary												
10,00	. ounnury		SCO ID#	#: 17-17127-01A	Project: Test-Training 6/22/2017								
				t Administration	Description: Test-Training 6/22/2017								
			Agency	y: Administration General			ge: Test-Training 6/						
			Designe	r: In-House Design by Department of Administration	Package Status: Closeout								
			Project Monito										
			Percent Complete				ue: 8/11/2017						
			al Inspection Date Acceptance Date			Closeout Submitted Da Closeout Approved Da							
		rilla		e: 6/12/2017 4:09:00 PM		Close Out State							
Vorkf	ow Activity												
STEP	ACTION	ACTIVE?	ROLE	FIRM/AGENCY		USER COMPLETING STEP	COMPLETED ON	ALERTED ON	RESULT	COMMENT	s		
4	UPDATE		DESIGNER	In-House Design by Department of Administration		Ibahnel	06/12/2017 11:07		Created				
	OFDATE		DESIGNER	in-house besign by beparament of Administration		inainei 🛛			Createu				
					CONFIRMATION!	<u>2</u>	3			test with designer logon to submit			
2	SUBMIT	Y	DESIGNER	In-House Design by Department of Administration	Submitting this Const	ruction Closeout will start the review and approval							
						process.				1			
3	APPROVE	N	SCO	St. Construction	You	cannot make anymore changes.							
3	APPROVE	N.	500	St. Construction									
					Do you want to Subr	nit this Construction Closeout ? YES NO							
ocur													
	1. INSPECTIO	N L	2. CLAIM VERIFIC	ATION 7 3. CONSTRUCTION CLOSEOUT 7 4. DESIGNER CERTIFICATE	(-)						
Ins	tructions												
. Con	plete the follo	wing docur	ments according to	o the instructions in Section 602 Final Report of the State Construction Manual. If	applicable, a link is provided	l to download a blank form.							
-													
				ion (If Applicable)									
	al Inspection		Occupancy										



Closeout Workflow

			5 ale	erts created for users: N/A (interscope@doa.nc.gov) lhahnel-submitter (leaanne.hahnel@ Construction	doa.nc.fov) fwahby_o (Fady.Wahby@doa.nc.gov) kja Closeout has been submitted by Ihahnel-des	ckson_o (kent.jac	kson@doa.nc.go	ov) rtalley_o (l	Robert.Talley@doa.nc.gov)					
De	Design #: 17-17127-01 Agency: Administration General Package: 17-17127-01A - Test-Training 6/22/2017													
Pi	ackage: 17-17	7127-01A - 1	Fest-Training 6/22	/2017										
Const	Construction Closeout													
2	🦑 Workflow 📃 Action													
Projec	ct Summary													
	SCO ID#: 17-17127-01A Project: Test-Training 6/22/2017													
			Department	t Administration	Descripti	ion: Test-Training 6/	22/2017							
			Agency	r: Administration General	Packa	ge: Test-Training 6/	22/2017							
				r: In-House Design by Department of Administration	Package Stat	tus: Closeout								
Project Monitor: NA Descent Complete: 100%														
Percent Complete: 100% Closeout Due: 8/1/2017 Final Inspection Detro 2017 Closeout Due: 8/1/2017														
Final Inspection Date: 06/09/2017 Closeout Submitted Date: 06/12/2017 Final Acceptance Date: 06/12/2017 Closeout Approved Date:														
Hinal Acceptance Date: User Update: User Update: Last Update: 6/12/2017 4:16:00 PM Close Out Status: Submitted Close Out Status: Submitted														
Workf	low Activity													
STEP	ACTION	ACTIVE?	ROLE	FIRM/AGENCY	USER COMPLETING STEP	COMPLETED ON	ALERTED ON	RESULT	COMMENTS					
1	UPDATE	N	DESIGNER	In-House Design by Department of Administration	Ihahnel	06/12/2017 11:07		Created						
2	SUBMIT	N	DESIGNER	In-House Design by Department of Administration	Ihahnei-des	06/12/2017 16:15		Submitted						
3	APPROVE	Y	SCO	SL Construction										
Docur	nents													
	1. INSPECTIO	N C	2. CLAIM VERIFICA	ATION Y 3. CONSTRUCTION CLOSEOUT Y 4. DESIGNER CERTIFICATES Y 5. RECORD DRAWIN	IGS									
	tructions													
1		owing docur	ments according to	o the instructions in Section 602 Final Report of the State Construction Manual. If applicable, a link is pro	ovided to download a blank form									
				ion (If Applicable)										
	al Inspection													
		n for Benefi	cial Occupancy (I	f Applicable)										
- Other														
2. Uplo	oad a scanne	d copy of ea	ch document usin	g the section below.										
				-										

Package Status-Complete The system automatically changes the status



Closeout Project

Prog	am #: 14293 - Adm	inistration General - Test-Training	g 6/22/2017									
Proj	ect #: 17127 - Admi	inistration General - Test-Training	6/22/2017									
Proje	t Cost Estim	ate Project Type Fund	ds Assianed	Financial Worksheet	Contracts	Primavera Link	Milestones	Closeout F	Project Evalu	lations		
			<u>-</u>								100	E C
Close	out Design / Con	struction									200	
	<u>-</u>											and a state of the
1	Contracts:											
	Contract	CounterParty		Contract For	Status	Contract Closed Out?	Ratings Present?	HUB Data Finalized?	Ready for Project Closeout			
	<u>17-17127-01</u>	In-House Design by Departmen	nt of Administration	Design	No SCO Design Contract	\checkmark	N/A	N/A	\checkmark			
	<u>17-17127-01A-1</u>	Bolton Construction and Service	e, LLC	Construction	Complete	\checkmark	\checkmark	\checkmark	\checkmark			
	Duran Dational	_										
	Bypass Ratings?											
2	Milestones:							Certif	v Miles	tones and	click	
	I certify that p	project milestone data is entered	and complete.									
3	Close Design / Co	nstruction for this project:							"Clo	ose out		
		Close ou	ut Design / Constru	ction				D	acian/C	onstructio	n	
									-sign/C	Unstructio		
Finan	ial Closeout											
- man	iur croscour											
1	Design / Construc	tion closeout must be complete										
2	All funds assigne	d to this project must be commi	tted or released:									
	Project Financial	Worksheet Summary:										
	Assign	ed Funds: \$325,0	00.00									
	Total Co	ommitted: \$276,0	00.00									
	Available to	o Commit: \$49,0	00.00 Release	e Uncommitted Funds	5							
		Worksheet Detail			-							

Final Closeout Screen

						Design	/ Construction	n closeout successf	
		ninistration General - Test-Training 6/22/2017							
		ninistration General - Test-Training 6/22/2017							
Project	t Cost Estim	nate Project Type Funds Assigned	Financial Worksheet	Contracts / F	Primavera Link	Milestones	Closeout P	roject Evaluation	
									ALL ST
ose c	out Design / Con	nstruction							
	Contracts:								
		CounterParty	Contract For Stat	tus	Contract Closed	Ratings Present?	HUB Data	Ready for Project	
					Out?	, and go to cool it.	Finalized?	Closeout	
	<u>17-17127-01</u>	In-House Design by Department of Administration		SCO Design ntract	\checkmark	N/A	N/A	\checkmark	
	17-17127-01A-1	Bolton Construction and Service, LLC		mplete	\checkmark	\checkmark	\checkmark	\checkmark	
	Bypass Ratings?								
	Milestones:								
	I certify that p	project milestone data is entered and complete.							
	Close Design / Co	onstruction for this project:							
	Force Design /	Construction Close Close out Design / Constru	uction						
	T OICe Designi	Close out Design / Consid	leaon						
nanci	ial Closeout								
	Design / Construc	ction closeout must be complete.							
	All funds assigned	ed to this project must be committed or released:							
	Project Financial	I Worksheet Summary:							
		I Worksheet Summary: ned Funds: \$325,000.00							
	Assign								
	Assign	ned Funds: \$325,000.00							
	Assign	ned Funds: \$325,000.00 committed: \$276,000.00	e Uncommitted Funds						
	Assign Total Co	ned Funds: \$325,000.00 committed: \$276,000.00	e Uncommitted Funds						
	Assign Total Co	ned Funds: \$325,000.00 committed: \$276,000.00	e Uncommitted Funds						
	Assign Total Co	ned Funds: \$325,000.00 committed: \$276,000.00	e Uncommitted Funds						

Project Is Closed

Program #: 14293 - Administration General - Test-Training 6/22/2	017
--	-----

_Project #: 17127 - Administration General - Test-Training 6/22/2017

Project Cost Estimate Project Type Funds Assigned Financial Worksheet Contracts Primavera Link Milestones Closeout Project Evaluations

Project Information - Basic	Project Information - Advanced	
* Program: 14293 - Test-Training 6/22/2017	Project Type: A3 - Agency Project < \$500K * Special Project Designation: Standard Project	
* Department: Administration		
* Agency: Administration General	Fiscal Year Funded: 2017 - 2018	
Project ID: 17127	Financial Controls: On	
* Title: Test-Training 6/22/2017	Bypass Financial Controls? Off	
Description: This is a test of program/project training for 6/22/2017 class		
Agency Project Code:		
Status: Design / Construction Closed Out		
Connect NC Bond Report Status Update:		
	Estimated Cost	
	Estimated Project Cost:	\$325,000.00
	- Total Amount Assigned:	\$325,000.00
(Use this field to enter Connect NC Bond project updates.)	= Estimated Need:	\$0.00
Uploads Comments Project Managers		

Release Uncommitted Funds

rogram #: 14293	3 - Administration General - Test-Training 6/22/2017											
Project #: 17127	7 - Administration General - Test-Training 6/22/2017									MC-		
roject Cos	st Estimate Project Type Funds Assigned	Financial Work:	sheet Contracts	Primavera Lir	nk Mileston	nes Clos	eout Project	Evaluations		10	6	
										0000	6 M	~~
ose out Design											Noon and	
ose out besign												
Contracts:												
Contract	CounterParty	Contract For	Status	Contract Closed Out?	Ratings Present?	HUB Data Finalized?	Ready for Project Closeout					
17-17127-01	In-House Design by Department of Administration	Design	No SCO Design	√	N/A	N/A						
	1 Bolton Construction and Service, LLC	Construction	Contract Complete	✓ ✓			\checkmark					
<u>17-17 127-01A-</u>	Boiton Construction and Service, LLC	Construction	Complete	V	V	V	V				_	
Milestones:												
I certify that	It project milestone data is entered and complete.									Certified by LeaAni	ne Hahnel on 6/13/	2017
Close Design / C	Construction for this project:											
Reopen Desig	gn / Construction									Closed out by LeaAn	ne Hahnel on 6/13/	2017
										,		
nancial Closeo	out											
Design / Co	onstruction closeout must be complete.											
All funds a	ssigned to this project must be committed or release	ea:				C	lick Re	elease				
Project Fin	nancial Worksheet Summary:											
	Assigned Funds: \$325,000.00					Jnco	mmit	ted Funds				
1	Total Committed: \$276,000.00											
Avai	ilable to Commit: \$49,000.00 Rel	ease Uncommitted	Funds									
	Worksheet Detail											
Close of	ut Project Financials											
01030 00												
Intersco	pe Closeout Process											
incerseo												

Release Uncommitted Funds

 Program #: 14293 - Administration General - Test-Training 6/22/2017

 Project #: 17127 - Administration General - Test-Training 6/22/2017

 rroject #: 17127 - Administration General - Test-Training 6/22/2017

 rroject #: 17127 - Administration General - Test-Training 6/22/2017

 rroject #: 17127 - Administration General - Test-Training 6/22/2017

 rroject #: 17127 - Administration General - Test-Training 6/22/2017

 rroject #: 17127 - Administration General - Test-Training 6/22/2017

 rroject #: 17127 - Administration General - Test-Training 6/22/2017

 rroject #: 17127 - Administration General - Test-Training 6/22/2017

 rroject #: 17127 - Administration General - Test-Training 6/22/2017

 rroject #: 17127 - Administration General - Test-Training 6/22/2017

 rroject #: 17127 - Administration General - Test-Training 6/22/2017

 rroject #: 17127 - Administration General - Test-Training 6/22/2017

 rroject #: 17127 - Administration General - Test-Training 6/22/2017

 rroject #: 17127 - Administration General - Test-Training 6/22/2017

 rroject #: 17127 - Administration General - Test-Training 6/22/2017

 rroject #: 17127 - Administration General - Test-Training 6/22/2017

 rroject #: 17127 - Administration General - Test-Training 6/22/2017

 rroject #: 17127 - Administration General - Test-Training 6/22/2017

ose out Design / Construction

Contracts:

Contract	CounterParty	Contract For	Status	Contract Closed	Ratings Present?	HUB Data	Ready for Project	
				Out?		Finalized?	Closeout	
<u>17-17127-01</u>	In-House Design by Department of Administration	Design	No SCO Design Contract	\checkmark	N/A	N/A	\checkmark	
<u>17-17127-01A-1</u>	Bolton Construction and Service, LLC	Construction	Complete	\checkmark	\checkmark	\checkmark	\checkmark	

Milestones:

I certify that project milestone data is entered and complete

Close Design / Construction for this project:

Reopen Design / Construction

nancial Closeout

Design / Construction closeout must be complete.

All funds assigned to this project must be committed or released:

Project Financial Worksheet Summary:



Interscope Closeout Process



Click Ok to release funds

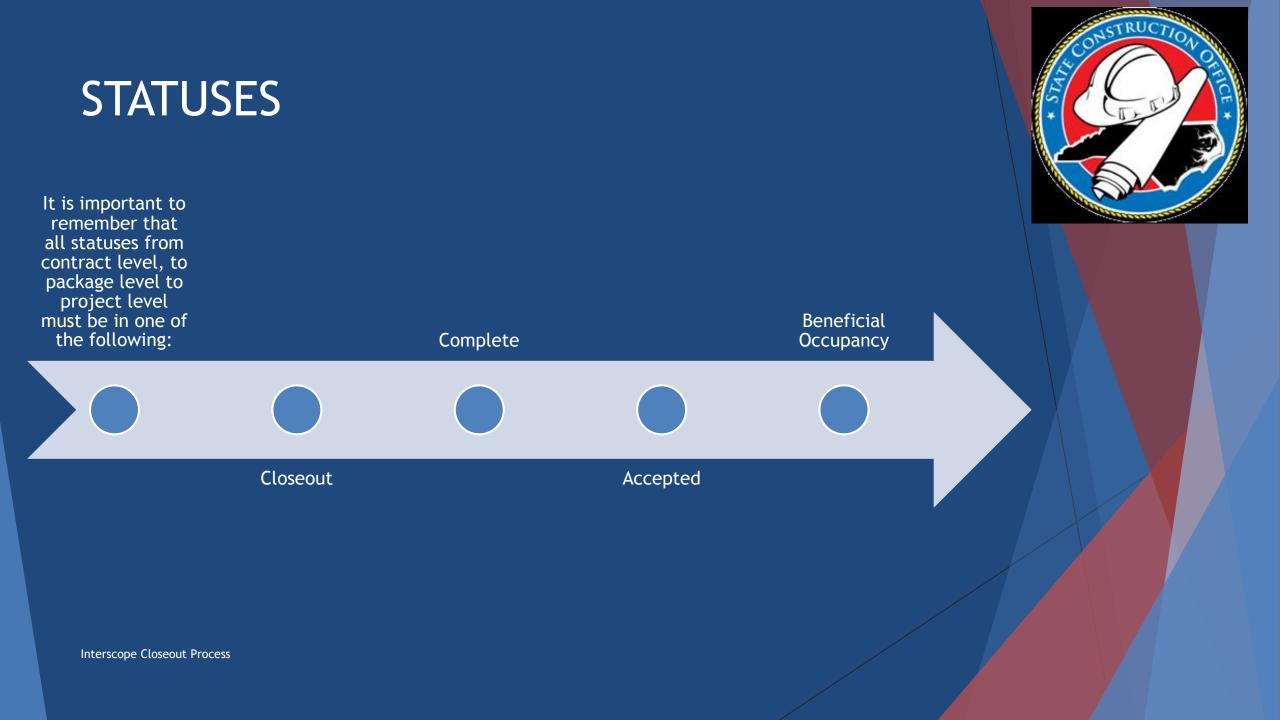
Funds will be released back to the program



Release Uncommitted Funds

Contract Contract For Status Contract Closed Out? Ratings Present? HUB Data Finalized? Ready for Project Closeout 17-17127-01 In-House Design by Department of Administration Design No SCO Design Contract N/A N/A N/A N/A 17-17127-01A-1 Bolton Construction and Service, LLC Construction Complete Image: Construction and Service and complete. Image: Construction for this project Image: Construction for this project.										
rescal Cost Estimate Project Type Funds Assigned Funds (a) Worksheel Contracts	Program #: 14293 - /	Administration Ge	eneral - Test-Training 6/22/2017							
Contract CounterParty Construction Contract CounterParty CounterParty Contract For Status Contract Counter C	_Project #: 17127 - /	Administration Ge	neral - Test-Training 6/22/2017							19
Contract Contract for co	Project Cost E	stimate Pro	ject Type Funds Assigned	Financial Work	sheet Contracts	Primavera Li	nk Mileston	es Clos	eout Project	Evaluations
Contract Contract for co		C								
Contract CounterParty Contract For Status Contract CounterParty Plasticet?	lose out Design / (Construction								
12-17122-01 Heateed Ciseeout 12-17122-01.1 Botton Construction and Service, LLC Construction NA NA NA Wiestones: Image: Construction for this project Core Design / Construction Construction Construction Construction Image: Construction for this project Image: Construction for this project Construction Construction Construction Construction Construction Stassigned Funds: Stassigned Funds: Stassigned Funds Construction <td>Contracts:</td> <td></td> <td></td> <td></td> <td></td> <td></td> <td></td> <td></td> <td></td> <td></td>	Contracts:									
Intrintic and intr	Contract	CounterParty		Contract For	Status		Ratings Present?			
 2 Milestones: 2 Contributing that project milestone data is entered and complete. 3 Close Design / Construction for this project: Reopen Design / Construction Construction Construction Construction Construction closeout must be committed or released: Project Financial Worksheet Summary: Assigned Funds: \$276,000.00 Total Committed: \$276,000.00 Available to Commit: \$0.00 Worksheet Detail Close out Project Financials 	<u>17-17127-01</u>	In-House Design	by Department of Administration	Design						
 I certify that project milestone data is entered and complete. Cose Design / Construction for this project Cose Design / Construction closeout must be complete. Cose I financial Worksheet Summary: Assigned Funds: S276,000.00 Total Commit: S276,000.00 Worksheet Detail Cose out Project Financials 	<u>17-17127-01A-1</u>	Bolton Constructi	on and Service, LLC	Construction	Complete	\checkmark	\checkmark	\checkmark	\checkmark	
 I certify that project milestone data is entered and complete. Cose Design / Construction for this project Cose Design / Construction closeout must be complete. Cose I financial Worksheet Summary: Assigned Funds: S276,000.00 Total Commit: S276,000.00 Worksheet Detail Cose out Project Financials 										
All funds assigned to this project must be committed or released: Project Financial Worksheet Summary: Assigned Funds: \$276,000.00 Total Committe: \$276,000.00 Available to Commit: \$0.00 Worksheet Detail Close out Project Financials	inancial Closeout		t must be complete							
Project Financial Worksheet Summary: Assigned Funds: \$276,000.00 Total Committed: \$276,000.00 Available to Commit: \$0.00 Worksheet Detail Close out Project Financials				_						
Project Financial Worksheet Summary: Assigned Funds: \$276,000.00 Total Committed: \$276,000.00 Available to Commit: \$0.00 Worksheet Detail Close out Project Financials	All funds assi	igned to this proje	ect must be committed of released	:	-0-	availabl	e			
Total Committed: \$276,000.00 Available to Commit: \$0.00 Worksheet Detail \$0.00 Close out Project Financials \$0.00	Project Finan	ncial Worksheet	Summary:							
Available to Commit: \$0.00 Worksheet Detail Close out Project Financials	As	signed Funds:	\$276,000.00		10	Commu				
Worksheet Detail Close out Project Financials	Tot	al Committed:	\$276,000.00							
Close out Project Financials	Availat	ble to Commit:	\$0.00							
		Worksheet	Detail							
Interscope Closeout Process	Close out P	Project Financials								
Interscope Closeout Process										
	Interscope Close	Pout Process								





Project Closeout

Non-Code-Item Project



Closeout Process

Interscope+ System

LeaAnne Hahnel Business System Analyst State Construction Office