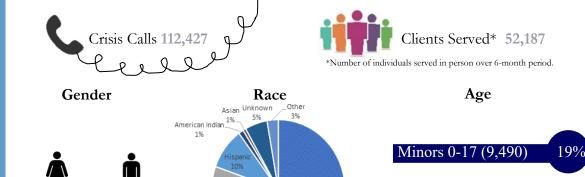
NC COUNCIL FOR WOMEN AND YOUTH INVOLVEMENT

2017-2018 Statistical Brief

Based on data from domestic violence state grantees reported July 2017-June 2018

SALE OLOGINA SALE

The NC Council for Women and Youth Involvement compiles semi-annual client services statistical data for domestic violence and sexual assault services utilized by women, men, and children seeking support, information, counseling and advocacy.



What do grantees provide to victims of domestic violence?

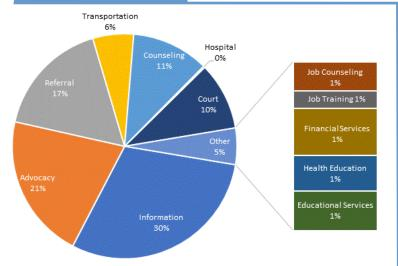
326,522 Volunteer Hours 9,901 victims received shelter services, which refers to providing shelter in a facility or a local safe home or hotel

Female 84% Male 16%

- ♦ 43% of clients that received shelter services were children
- ♦ Nearly 4,400 victims were referred to other shelters due to lack of space
- ♦ 11,414 support groups provided
- ♦ 27% of the support groups were for children

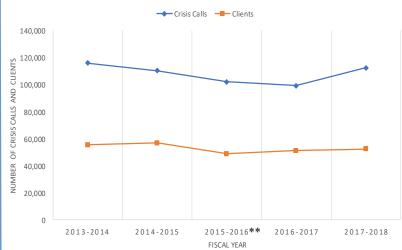
Adults 18+ (39,729)

♦ Over 7,000 educational presentations & professional trainings conducted



Services Provided by Domestic Violence Agencies

Information (30%) and Advocacy (21%) make up over 50% of the total services provided. Other services provided include: job counseling, job training, financial, health education, education.



Domestic Violence Crisis Calls & Clients over 5 years

Between fiscal year 2016-2017 and 2017-2018, there was an increase in the number of crisis calls answered and clients served as reported by state-funded domestic violence agencies.

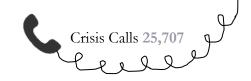
**Reporting change occurred July 2015, which may have resulted in a decrease in numbers

NC COUNCIL FOR WOMEN AND YOUTH INVOLVEMENT

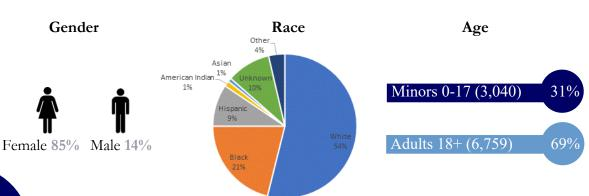
2017-2018 Statistical Brief

Based on data from sexual assault state grantees reported July 2017-June 2018

The NC Council for Women and Youth Involvement compiles semi-annual client services statistical data for domestic violence and sexual assault services utilized by women, men, and children seeking support, information, counseling and advocacy.





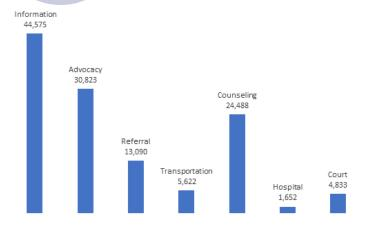


252,919 Volunteer Hours

252
Human Trafficking
Victims Served

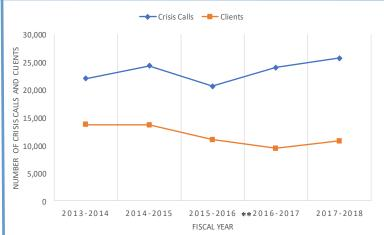
What do grantees provide to victims of sexual assault?

- ♦ Over 12,500 educational presentations & professional trainings conducted
- ♦ 3,807 support groups provided
- ♦ 16% of the support groups were for children



Services Provided by Sexual Assault Agencies

Information (36%) and Advocacy (25%) make up over 60% of the total services provided by sexual assault agencies.



Sexual Assault Crisis Calls & Clients over 5 years

Between fiscal year 2016-2017 and 2017-2018, there was an increase in crisis calls answered and number of clients served as reported by state-funded agencies. Often, sexual assault is underreported.

**Reporting change occurred July 2015, which may have resulted in a decrease in numbers