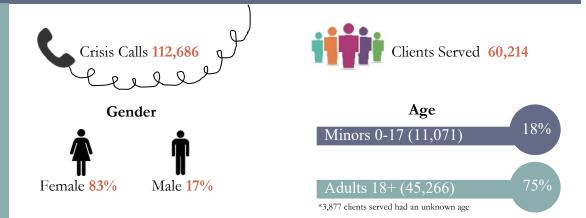
## NC COUNCIL FOR WOMEN AND YOUTH INVOLVEMENT

# 2018-2019 Statistical Brief

Based on data from **domestic violence** state grantees reported July 2018-June 2019

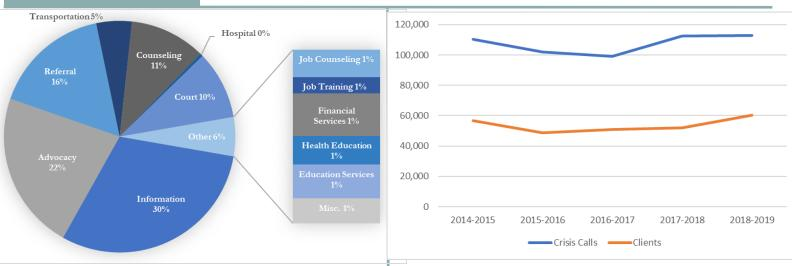
The NC Council for Women and Youth Involvement compiles semi-annual client services statistical data for domestic violence and sexual assault services utilized by women, men, and children seeking support, information, counseling and advocacy.



#### What do grantees provide to victims of domestic violence?

290,393 Volunteer Hours

- 11,138 victims received shelter services, which refers to providing shelter in a facility or a local safe home or hotel
- 41% of clients that received shelter services were children
  550 in the service service service service services were children
- ◊ 5,750 victims were referred to other shelters due to lack of space
- ♦ 9,057 support groups provided
- ◊ 27% of the support groups were for children
- Over 7,000 educational presentations
  & professional trainings conducted



#### Services Provided by Domestic Violence Agencies

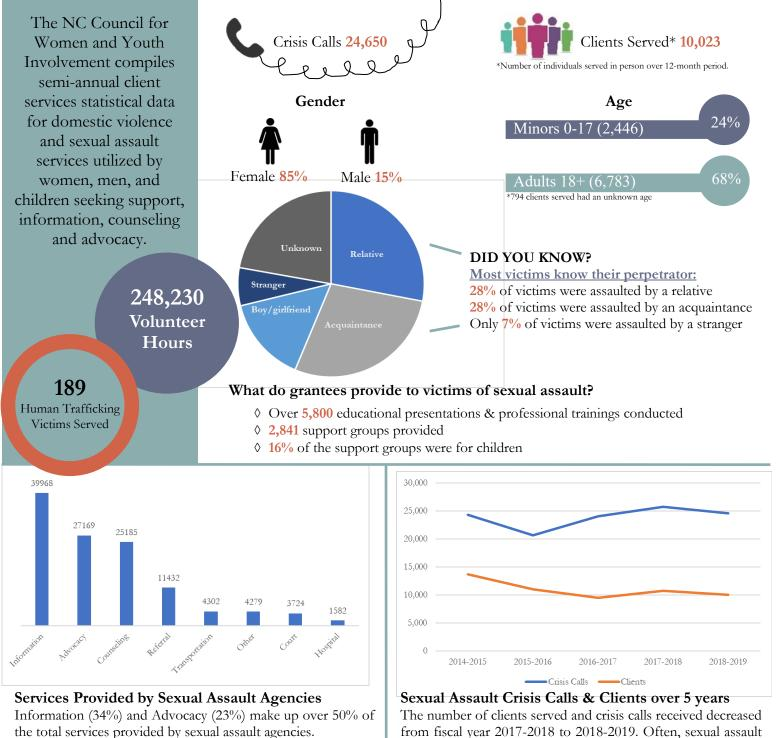
Information (32%) and Advocacy (20%) make up over 50% of the total services provided. Other services provided include: job counseling, job training, financial, health education, education. **Domestic Violence Crisis Calls & Clients over 5 years** The number of crisis calls and clients served have been increasing since fiscal year 2016-2017. The number of clients served in 2018-2019 is a five year high at 60,214. The second highest is 56,664 in fiscal year 2014-2015.

\*\*Reporting change occurred July 2015, which may have resulted in a decrease in numbers.

## NC COUNCIL FOR WOMEN AND YOUTH INVOLVEMENT

## 2018-2019 Statistical Brief

Based on data from sexual assault state grantees reported July 2018-June 2019



from fiscal year 2017-2018 to 2018-2019. Often, sexual assault is underreported.